

INDUSTRY TRAINING AUTHORITY

QUARTERLY **RFORMANCE REPORT**

2020/21 - Second Quarter To September 30, 2020









Document Purpose

The Industry Training Authority's (ITA) Quarterly Performance Report is compiled following each quarter (June, September, December and March). While publication dates may vary, generally reports are published July, October, and January. The final report is issued to correspond with the release of ITA's Annual Report.

ITA's Quarterly Performance Report provides a snapshot of the organization's progress towards its Strategic and Service Plan targets. The quarterly report also offers information in other areas including apprenticeships, sponsors and technical training. The aim is to offer statistics and information that may be useful to those interested in B.C.'s trades training and apprenticeship system. If you have any comments, questions or suggestions, please email: research@itabc.ca.

About ITA

ITA leads and manages B.C.'s trades training and apprenticeship system by providing apprentices with high-quality skills to fully participate in B.C.'s economy. ITA works with its partners to deliver a superior and inclusive training system, offering apprentices an important entry into a long-lasting, well-paying career.

Contact

For general information about ITA visit us at www.itabc.ca or in-person at 800 – 8100 Granville Avenue, Richmond, B.C., or call ITA's customer service line at 778-328-8700 or toll-free at 1-866-660-6011



TABLE OF CONTENTS

Part 1 – Strategic and Service Plan Indicators

Table 1	Goal 1: BC has an inclusive trades training and apprenticeship system that reflects our diverse population	Page 1
Table 1B	Female Apprenticeships	Page 1-2
Table 1C	Indigenous Apprenticeships	Page 2
Table 2	Goal 2: Apprentices and employers have the information and support they need for success	Page 2
Table 3	Goal 3: BC's trades training and apprenticeship system is innovative to support changes in technology and our future learners.	Page 3
Table 4	Goal 4: BC's trades training and apprenticeship system has transparent and comprehensive information to support its learners and partners in their decision making	Page 3
Part 2 – Ap	pprenticeships	
Table 5	Total Apprenticeship Registrations	Page 4
Table 6	New Apprenticeship Registrations	Page 4
Table 7	Female Apprenticeship Registrations	Page 4
Table 8	Indigenous Apprenticeship Registrations	Page 5
Graph 1	Total Apprenticeship Registrations – Age Distribution	Page 5
Graph 2	New Apprenticeship Registrations – Age Distribution	Page 6
Table 9	High School Program Participants	Page 6
Table 10	Continuation from Foundation Programs to Apprenticeship	Page 7
Table 11	Completion Rates	Page 7
Part 3 – Sp	onsors	
Table 12	Total Active Sponsors	Page 8
Graph 3	Total Sponsors by Number of Apprenticeships	Page 8
Table 13	Sponsors Ranked by Largest Number of Apprenticeships	Page 8-9
Table 14	Sponsors with over 100 Apprenticeship Ranked by Proportion of Female Apprenticeships	Page 10
Table 15	Sponsors with 20 – 99 Apprenticeship Ranked by Proportion of Female Apprenticeships	Page 10
Table 16	Sponsors with over 100 Apprenticeship Ranked by Proportion of Female Apprenticeships, Under-Represented Trades	Page 11
Table 17	Sponsors with 20 – 99 Apprenticeship Ranked by Proportion of Female Apprenticeships Under-Represented Trades	Page 11-12
Table 18	Sponsors with over 100 Apprenticeship Ranked by Proportion of Indigenous Apprenticeships	Page 12





Table 19	Sponsors with 20 – 99 Apprenticeship Ranked by Proportion of Indigenous Apprenticeships	Page 13
Part 4 – Te	chnical Training	
Table 20	ITA Apprenticeship Training Seats	Page 14
Table 21	ITA Allocated Foundation Program Registrations	Page 14
Table 22	Capacity Utilization	Page 14
Appendix A	A – Table 23 - Apprenticeships by Trade	Page 15-16



Table 1 | Goal 1



Goal 1: BC has an inclusive trades training and apprenticeship system that reflects our diverse population

Measure	2017/18 Results	2018/19 Results	2019/20 Results	2020/21 Target	2020/21 Results to Date
Increase of women entering under- represented trades apprenticeships ¹		808	853	890	304
Increase of Indigenous peoples entering into apprenticeships		1,185	1,246	1,412	390
Increase the proportionality of women in under-represented trades ²				Establish Baseline	5.3%
Increase the proportionality of Indigenous peoples in apprenticeships ²				Establish Baseline	7.7%

As of July 31, 2020 under-represented trades exclude any trade where 25% or more of the population are female. For 2019/20 and previous years, only the following Red Seal trades were excluded: Baker, Cook, Hairstylist, and Landscape Horticulturist.

The Industry Training Authority and its partners are committed to leading a cultural change in British Columbia's trades training and apprenticeship system. To ensure understanding in ITA's overall performance related to this change, the following two tables are included for reference, and while not part of ITA's performance measurement for Goal 1, are important references for those seeking cultural change information. These tables are also repeated on page 4, tables 7 and 8.

Table 1B | Female Apprenticeships

	2017/2018	2018/2019	2019/2020	2020/2021 Results to Date
Total female apprenticeships	3,527	3,683	3,815	3,707
Total female as % of all ITA apprenticeships	9%	10%	10%	10%
Total female in under-represented trades	1,873	2,082	2,206	2,059
Total female apprenticeships in under-represented trades as % of all female apprenticeships	53%	57%	58%	56%







² Measures are accumulative and include any apprentice who was active in the system at any time during the fiscal year.

	2017/2018	2018/2019	2019/2020	2020/2021 Results to Date
Total female apprenticeships in under-represented trades as % of all ITA apprenticeships ¹	5%	5%	6%	5%

¹ Measure is point in time and includes any apprenticeship active at the end of the reporting period.

Table 1C | Indigenous Apprenticeships

	2017/2018	2018/2019	2019/2020	2020/2021 Results to Date
Total Indigenous apprenticeships ¹	2,570	2,806	3,037	2,848
Total Indigenous female apprenticeships	441	475	498	479
Total Indigenous apprenticeships as % of all ITA apprenticeships ²	7%	7%	8%	8%

¹ Self-identified.

Table 2 | Goal 2



Goal 2: Appropriace and om	playare have the information and	I support they need for success
Guai Z. Apprendices and em	Diovers nave the information and	i Subbolt tilev lieeu loi Success

Measure	2017/18 Results	2018/19 Results	2019/20 Results	2020/21 Target	2020/21 Results to Date
Certificates of Qualification issued	7,240	7,291	7,535	7,659	2,305
Certificates of Qualification issued to women	649	750	700	760	183
Certificates of Qualification issued to Indigenous peoples	259	280	318	305	89
Youth participating in skilled trades ¹				Establish Baseline	2,719

Measure includes youth aged 16-26 who register as an apprentice, or enter the Work or Train in Trades programs, at any time during the fiscal year.

For additional data on youth participation in ITA programs, including female and Indigenous youth, refer to page 6, Table 9.







² Measure is point in time and includes any apprenticeship active at the end of the reporting period.

Table 3 | Goal 3



Goal 3: BC's trades training and apprenticeship system is innovative to support changes in technology and our future learners

Measure	2017/18 Results	2018/19 Results	2019/20 Results	2020/21 Target	2020/21 Results to Date
Credential holder satisfaction with ITA credentials	84%	85%	85%	86%	Reported March 2021
Employer satisfaction with ITA credentials	78%	79%	78%	80%	Reported March 2021
Employer sponsor satisfaction with ITA support			82%	82%	Reported March 2021
Apprentice satisfaction with ITA support				Establish Baseline	Reported March 2021

Table 4 | Goal 4



Goal 4: BC's trades training and apprenticeship system has transparent and comprehensive information to support its learners and partners in their decision making

The framework will establish new or modify existing measures.



For apprenticeships by trade, see Appendix A, Table 23.

Table 5 | Total Apprenticeship Registrations

	2017/2018	2018/2019	2019/2020	2020/2021 Results to Date
Total apprenticeships	37,703	38,637	39,221	37,437

Table 6 | New Apprenticeship Registrations

	2017/2018	2018/2019	2019/2020	2020/2021 Results to Date
New Apprenticeship Registrations	13,160	13,835	13,778	4,435

Table 7 | Female Apprenticeship Registrations

	2017/2018	2018/2019	2019/2020	2020/2021 Results to Date
Total female apprenticeships	3,527	3,683	3,815	3,707
Total female as % of all ITA apprenticeships	9%	10%	10%	10%
Total female in under-represented trades ¹	1,873	2,082	2,206	2,059
Total female apprenticeships in under-represented trades as % of all female apprenticeships	53%	57%	58%	56%
Total female apprenticeships in under-represented trades as % of all ITA apprenticeships ²	5%	5%	6%	5%

As of July 31, 2020 under-represented trades exclude any trade where 25% or more of the population are female. For 2019/20 and previous years, only the following Red Seal trades were excluded: Baker, Cook, Hairstylist, and Landscape Horticulturist.

¹ Apprenticeship registrations are apprenticeships that have had activities (such as reporting of work-based training hours, technical training hours, technical training results, examination marks, or change in sponsorship information) recorded in ITA's Direct Access system within the last 18 months.



² Measure is point in time and includes any apprenticeship active at the end of the reporting period.

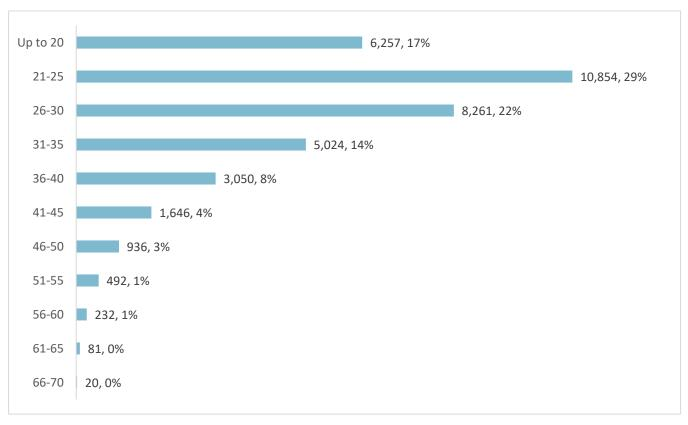
Table 8 | Indigenous Apprenticeship Registrations

	2017/2018	2018/2019	2019/2020	2020/2021 Results to Date
Total Indigenous apprenticeships ¹	2,570	2,806	3,037	2,848
Total Indigenous female apprenticeships	441	475	498	479
Total Indigenous apprenticeships as % of all ITA apprenticeships ²	7%	7%	8%	8%

¹ Self-identified.

Apprenticeship Population by Age

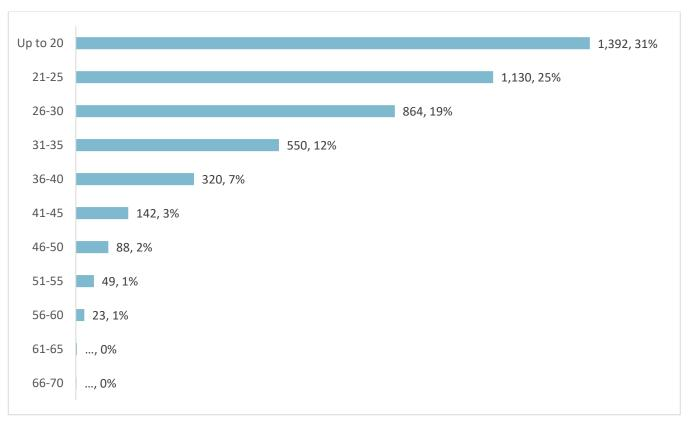
Graph 1 | Total Apprenticeships – Age Distribution





² Measure is point in time and includes any apprenticeship active at the end of the reporting period.

Graph 2 | New Apprenticeship Registrations – Age Distribution



...Represents numbers 5 and less. Numbers are masked to protect personal information. In some cases, it is not only necessary to mask one number but also a complementary number because the missing value can be calculated from the total. In these cases, two cells are suppressed so the exact value of one cell cannot be calculated.

Table 9 | High School Program Participants - New Registrations (School Year)

	2017/2018	2018/2019	2019/2020	2020/2021
Total registered youth	3,167	3,062	2,947	Reported July 2021
Total female youth participation	664	576	540	Reported July 2021
Total female youth as % of all youth	21%	19%	18%	Reported July 2021
Total female youth participation in under- represented trades	212	172	175	Reported July 2021
Total female youth in under-represented trades as % of female youth	32%	30%	32%	Reported July 2021
Total Indigenous youth participation	318	310	284	Reported July 2021
Total Indigenous youth participation as % of all youth	10%	10%	10%	Reported July 2021





Table 10 | Continuation from Foundation Programs to Apprenticeship

	2017/2018	2018/2019	2019/2020	2020/2021 Results to Date
Continuation from Foundation Programs to Apprenticeship ¹	45%	50%	54%	52%

¹ Continuation from Foundation Programs to Apprenticeship measures the percentage of individuals who successfully complete a foundation program and become an apprentice registered with the ITA 12 months from their foundation credential achievement date.

Table 11 | Completion Rates

	2017/2018 (cohort 2011/2012)	2018/2019 (cohort 2012/2013)	2019/2020 (cohort 2013/2014)	2020/2021 Results to Date (cohort 2014/2015)
Apprenticeship Completion Rate ¹	45%	43%	43%	42%

¹ Completion rate is a measure of the number of apprentices who have completed their program and obtained their Certificate of Qualification within 6 years of registration. The completion rate is calculated quarterly and then reported on a cumulative basis throughout the year.



Table 12 | Total Active Sponsors

	2017/2018	2018/2019	2019/2020	2020/2021 Results to Date
Total Active Sponsors	10,666	10,689	10,486	10,055

Graph 3 | Total Sponsors by Number of Apprenticeships

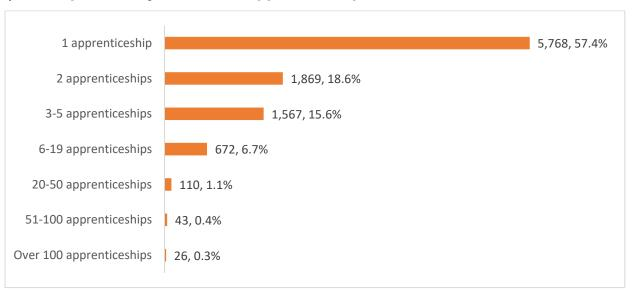


Table 13 | Sponsors Ranked by Largest Number of Apprenticeships (50)

	Organization Name	Number of Apprenticeships		Organization Name	Number of Apprenticeships
1	Independent Contractors & Businesses Association	1,181	10	Journeyman Apprentice Training Committee	281
2	Electrical Joint Training Committee	826	11	Corcan - Regional Headquarters (Pacific)	233
3	Piping Industry Apprenticeship Board	554	12	Insulation Industry Apprentice Board	223
4	Sheet Metal Industry Training Board	394	13	LMS Employees' Association	216
5	IUOE Local 115 Training Association	350	14	Ironworkers Local 97 Trade Improvement	206
6	District Council 38 Joint Trade Society	347	15	Vancouver Island Piping Industry Joint Training Committee	193
7	IBEW Local 230	328	16	Alpine Electric Ltd.	162
8	United Brotherhood of Carp. Local 1598	324	17	Pitt Meadows Plbg. & Mechanical Systems 2001 Ltd.	151
9	Christian Labour Association Of Canada	298	18	Nightingale Electrical Ltd.	148

² Several registered sponsors represent multiple employers.



19 I.B.E.W., Local 993 140 39 Access Trades 61		Organization Name	Number of Apprenticeships		Organization Name	Number of Apprenticeships
Allied Workers Union Local 1081	19	I.B.E.W., Local 993	140	39	Access Trades	61
Association Association Association Association Salvature Association Asso	20	Mazzei Electric Ltd.	120	40	Allied Workers Union Local 1081	60
23 Protec Installations Group 94 41 Red Seal Electric Inc 58	21	Omega Mechanical Ltd	117	40		60
23 Carpenter Union Local 1907 94 42 Victoria Shipyards Ltd. 57 23 Cactus Restaurants Ltd. 94 42 Epscan Industries Ltd. 57 24 Polar Electric Inc. 91 42 Techmation Electric & Controls Ltd. 57 25 Piledrivers, Divers, Bridge, Dock and Wharf Builders Local Union 2404 42 Bricklayers & Allied Craftworkers Loc 2 57 26 CMAW Local 1995 84 42 ESC Automation Inc. 57 26 CMIlliam Kelly & Sons Plumbing (1989) Ltd 84 43 Horizon Electric Inc. 54 26 Glenco Electric Ltd. 84 43 Parker Johnston Ltd. 54 27 Kelowna Flightcraft Ltd. 82 43 CMAW Local 1998 54 28 CMAW Local 2300 78 44 Belron Canada dba Speedy Glass, Apple Auto Glass and Broco Glass 50 29 Kal Tire 77 45 Faria Mechanical Ltd. 50 30 B.C. Hydro 76 45 Atrysten Plumbing & Heating 50	22	Allwest Electric Ltd.	106	41	Ramsay Painting Ltd.	58
23 Cactus Restaurants Ltd. 94 42 Epscan Industries Ltd. 57 24 Polar Electric Inc. 91 42 Techmation Electric & Controls Ltd. 57 25 Piledrivers, Divers, Bridge, Dock and Wharf Builders Local Union 2404 24 ESC Automation Inc. 57 26 CMAW Local 1995 84 42 ESC Automation Inc. 57 26 William Kelly & Sons Plumbing (1989) Ltd 84 43 Horizon Electric Inc. 54 27 Kelowna Flightcraft Ltd. 82 43 CMAW Local 1998 54 28 CMAW Local 2300 78 44 Belron Canada dba Speedy Glass, Apple Auto Glass and Broco Glass 50 29 Kal Tire 77 45 Faria Mechanical Ltd. 50 30 B.C. Hydro 76 45 Atrysten Plumbing & Heating 50 31 U.B.C.J.A. Local 1370 75 45 Amped Electrical Contracting 50 32 British Columbia Funeral 73 46 PCL Constructors Westcoast Inc. 48 33 Status Electrical Contractors Ltd. 72 46 Westcana Electric Inc. 48 34 Keldon Electric Ltd. 71 47 CN Rail 44 35 Cairns Electric Ltd. 70 48 Knappett Projects Inc. EA 43 35 Vancouver Island Sheet Metal 36 CMAW Local 1346 65 49 D.M.S. Mechanical Ltd. 42 37 Boilermakers' A.T.A.C. Lodge 359 Den Mar Electric Ltd. 41 37 Centurion Contracting Ltd. 64 50 Nechako Mechanical Ltd. 41	23	Protec Installations Group	94	41	Red Seal Electric Inc	58
Polar Electric Inc.	23	Carpenter Union Local 1907	94	42	Victoria Shipyards Ltd.	57
Ltd. Ltd. Sirch Piledrivers, Divers, Bridge, Dock and Wharf Builders Local Union 2404 ESC Automation Inc. 57	23	Cactus Restaurants Ltd.	94	42	Epscan Industries Ltd.	57
And Wharf Builders Local Union 2404 2405	24	Polar Electric Inc.	91	42		57
26 William Kelly & Sons Plumbing (1989) Ltd 84 43 Horizon Electric Inc. 54 26 Glenco Electric Ltd. 84 43 Parker Johnston Ltd. 54 27 Kelowna Flightcraft Ltd. 82 43 CMAW Local 1998 54 28 CMAW Local 2300 78 44 Belron Canada dba Speedy Glass, Apple Auto Glass and Broco Glass 52 29 Kal Tire 77 45 Faria Mechanical Ltd. 50 30 B.C. Hydro 76 45 Atrysten Plumbing & Heating 50 31 U.B.C.J.A. Local 1370 75 45 Amped Electrical Contracting 50 32 British Columbia Funeral Association 73 46 PCL Constructors Westcoast Inc. 48 433 Status Electrical Corporation 72 46 Westcana Electric Inc. 48 33 Status Electrical Corporation 72 47 White Spot Ltd. 44 34 Keldon Electric Ltd. 71 47 CN Rail 44 35 Cairns Electric Ltd. 70 48 Knappett Projects Inc. EA 43	25	and Wharf Builders Local Union	88	42		57
(1989) Ltd 34 43 Parker Johnston Ltd. 54 27 Kelowna Flightcraft Ltd. 82 43 CMAW Local 1998 54 28 CMAW Local 2300 78 44 Belron Canada dba Speedy Glass, Apple Auto Glass and Broco Glass 52 29 Kal Tire 77 45 Faria Mechanical Ltd. 50 30 B.C. Hydro 76 45 Atrysten Plumbing & Heating 50 31 U.B.C.J.A. Local 1370 75 45 Amped Electrical Contracting 50 32 British Columbia Funeral Association 73 46 PCL Constructors Westcoast Inc. 48 33 Lisi Mechanical Contractors Ltd. 72 46 Westcana Electric Inc. 48 33 Status Electrical Corporation 72 47 White Spot Ltd. 44 33 RCABC Educational Foundation 72 47 Bridge Electric Corporation 44 34 Keldon Electric Ltd. 71 47 CN Rail 44 35 Cairns Electric Ltd.	26	CMAW Local 1995	84	42	ESC Automation Inc.	57
27 Kelowna Flightcraft Ltd. 82 43 CMAW Local 1998 54 28 CMAW Local 2300 78 44 Belron Canada dba Speedy Glass, Apple Auto Glass and Broco Glass and Broco Glass 52 29 Kal Tire 77 45 Faria Mechanical Ltd. 50 30 B.C. Hydro 76 45 Atrysten Plumbing & Heating 50 31 U.B.C.J.A. Local 1370 75 45 Amped Electrical Contracting 50 32 British Columbia Funeral Association 73 46 PCL Constructors Westcoast Inc. 48 33 Lisi Mechanical Contractors Ltd. 72 46 Westcana Electric Inc. 48 33 Status Electrical Corporation 72 47 White Spot Ltd. 44 33 RCABC Educational Foundation 72 47 Bridge Electric Corporation 44 34 Keldon Electric Ltd. 71 47 CN Rail 44 35 Cairns Electric Ltd. 70 48 Knappett Projects Inc. EA 43 <	26		84	43	Horizon Electric Inc.	54
28 CMAW Local 2300 78 44 Belron Canada dba Speedy Glass, Apple Auto Glass and Broco Glass 52 29 Kal Tire 77 45 Faria Mechanical Ltd. 50 30 B.C. Hydro 76 45 Atrysten Plumbing & Heating 50 31 U.B.C.J.A. Local 1370 75 45 Amped Electrical Contracting 50 32 British Columbia Funeral Association 73 46 PCL Constructors Westcoast Inc. 48 33 Lisi Mechanical Contractors Ltd. 72 46 Westcana Electric Inc. 48 33 Status Electrical Corporation 72 47 White Spot Ltd. 44 34 RCABC Educational Foundation 72 47 Bridge Electric Corporation 44 34 Keldon Electric Ltd. 71 47 CN Rail 44 35 Vancouver Island Sheet Metal JAC Loc 276 48 Ocean Park Mechanical 43 36 CMAW Local 1346 65 49 D.M.S. Mechanical Ltd. 42 37 <td< td=""><td>26</td><td>Glenco Electric Ltd.</td><td>84</td><td>43</td><td>Parker Johnston Ltd.</td><td>54</td></td<>	26	Glenco Electric Ltd.	84	43	Parker Johnston Ltd.	54
Glass, Apple Auto Glass and Broco Glass	27	Kelowna Flightcraft Ltd.	82	43	CMAW Local 1998	54
30 B.C. Hydro 76 45 Atrysten Plumbing & Heating 50 31 U.B.C.J.A. Local 1370 75 45 Amped Electrical Contracting 50 32 British Columbia Funeral Association 73 46 PCL Constructors Westcoast Inc. 48 33 Lisi Mechanical Contractors Ltd. 72 46 Westcana Electric Inc. 48 33 Status Electrical Corporation 72 47 White Spot Ltd. 44 33 RCABC Educational Foundation 72 47 Bridge Electric Corporation 44 34 Keldon Electric Ltd. 71 47 CN Rail 44 35 Cairns Electric Ltd. 70 48 Knappett Projects Inc. EA 43 35 Vancouver Island Sheet Metal JAC Loc 276 48 Ocean Park Mechanical 43 36 CMAW Local 1346 65 49 D.M.S. Mechanical Ltd. 42 37 Boilermakers' A.T.A.C. Lodge 359 64 50 Den Mar Electric Ltd. 41 37 Operative	28	CMAW Local 2300	78	44	Glass, Apple Auto Glass and	52
31 U.B.C.J.A. Local 1370 75 45 Amped Electrical Contracting 50 32 British Columbia Funeral Association 73 46 PCL Constructors Westcoast Inc. 48 33 Lisi Mechanical Contractors Ltd. 72 46 Westcana Electric Inc. 48 33 Status Electrical Corporation 72 47 White Spot Ltd. 44 33 RCABC Educational Foundation 72 47 Bridge Electric Corporation 44 34 Keldon Electric Ltd. 71 47 CN Rail 44 35 Cairns Electric Ltd. 70 48 Knappett Projects Inc. EA 43 35 Vancouver Island Sheet Metal JAC Loc 276 48 Ocean Park Mechanical 43 36 CMAW Local 1346 65 49 D.M.S. Mechanical Ltd. 42 37 Boilermakers' A.T.A.C. Lodge 359 64 50 Den Mar Electric Ltd. 41 37 Operative Plasterers' & Cement Masons' 64 50 Fleet Maintenance Facility (CB) 41 <	29	Kal Tire	77	45	Faria Mechanical Ltd.	50
32 British Columbia Funeral Association 73 46 PCL Constructors Westcoast Inc. 48 33 Lisi Mechanical Contractors Ltd. 72 46 Westcana Electric Inc. 48 33 Status Electrical Corporation 72 47 White Spot Ltd. 44 33 RCABC Educational Foundation 72 47 Bridge Electric Corporation 44 34 Keldon Electric Ltd. 71 47 CN Rail 44 35 Cairns Electric Ltd. 70 48 Knappett Projects Inc. EA 43 36 Vancouver Island Sheet Metal JAC Loc 276 48 Ocean Park Mechanical 43 37 Boilermakers' A.T.A.C. Lodge 359 D.M.S. Mechanical Ltd. 42 38 Den Mar Electric Ltd. 41 39 Den Mar Electric Ltd. 41 39 Den Mar Electric Ltd. 41 30 Den Mar Electric Ltd. 41 31 Operative Plasterers' & Cement Masons' 64 50 Nechako Mechanical Ltd. 41	30	B.C. Hydro	76	45	Atrysten Plumbing & Heating	50
Association 33 Lisi Mechanical Contractors Ltd. 72 46 Westcana Electric Inc. 48 33 Status Electrical Corporation 72 47 White Spot Ltd. 44 33 RCABC Educational Foundation 72 47 Bridge Electric Corporation 44 34 Keldon Electric Ltd. 71 47 CN Rail 44 35 Cairns Electric Ltd. 70 48 Knappett Projects Inc. EA 43 36 Vancouver Island Sheet Metal JAC Loc 276 48 Ocean Park Mechanical 43 36 CMAW Local 1346 65 49 D.M.S. Mechanical Ltd. 42 37 Boilermakers' A.T.A.C. Lodge 64 50 Den Mar Electric Ltd. 41 37 Operative Plasterers' & Cement Masons' 64 50 Nechako Mechanical Ltd. 41 37 Centurion Contracting Ltd. 64 50 Nechako Mechanical Ltd. 41	31	U.B.C.J.A. Local 1370	75	45	Amped Electrical Contracting	50
33 Status Electrical Corporation 72 47 White Spot Ltd. 44 33 RCABC Educational Foundation 72 47 Bridge Electric Corporation 44 34 Keldon Electric Ltd. 71 47 CN Rail 44 35 Cairns Electric Ltd. 70 48 Knappett Projects Inc. EA 43 36 Vancouver Island Sheet Metal JAC Loc 276 36 CMAW Local 1346 65 49 D.M.S. Mechanical Ltd. 42 37 Boilermakers' A.T.A.C. Lodge 64 50 Den Mar Electric Ltd. 41 37 Operative Plasterers' & Cement Masons' 64 50 Rechako Mechanical Ltd. 41 37 Centurion Contracting Ltd. 64 50 Nechako Mechanical Ltd. 41	32		73	46	PCL Constructors Westcoast Inc.	48
RCABC Educational Foundation 72 47 Bridge Electric Corporation 44 34 Keldon Electric Ltd. 71 47 CN Rail 44 35 Cairns Electric Ltd. 70 48 Knappett Projects Inc. EA 43 35 Vancouver Island Sheet Metal JAC Loc 276 36 CMAW Local 1346 55 49 D.M.S. Mechanical Ltd. 42 37 Boilermakers' A.T.A.C. Lodge 359 36 Operative Plasterers' & Cement Masons' 50 Nechako Mechanical Ltd. 41 50 Nechako Mechanical Ltd. 41	33	Lisi Mechanical Contractors Ltd.	72	46	Westcana Electric Inc.	48
34Keldon Electric Ltd.7147CN Rail4435Cairns Electric Ltd.7048Knappett Projects Inc. EA4335Vancouver Island Sheet Metal JAC Loc 2767048Ocean Park Mechanical4336CMAW Local 13466549D.M.S. Mechanical Ltd.4237Boilermakers' A.T.A.C. Lodge 3596450Den Mar Electric Ltd.4137Operative Plasterers' & Cement Masons'6450Fleet Maintenance Facility (CB)4137Centurion Contracting Ltd.6450Nechako Mechanical Ltd.41	33	Status Electrical Corporation	72	47	White Spot Ltd.	44
Cairns Electric Ltd. 70 48 Knappett Projects Inc. EA 43 Vancouver Island Sheet Metal JAC Loc 276 65 49 D.M.S. Mechanical Ltd. 70 Boilermakers' A.T.A.C. Lodge 359 70 Den Mar Electric Ltd. 70 Fleet Maintenance Facility (CB) 41 70 A8 Ocean Park Mechanical 43 43 43 44 45 70 A8 Ocean Park Mechanical 45 70 A9 D.M.S. Mechanical Ltd. 70 A9	33	RCABC Educational Foundation	72	47	Bridge Electric Corporation	44
35 Vancouver Island Sheet Metal JAC Loc 276 36 CMAW Local 1346 37 Boilermakers' A.T.A.C. Lodge 359 37 Operative Plasterers' & Cement Masons' 38 Centurion Contracting Ltd. 39 Vancouver Island Sheet Metal 70 48 Ocean Park Mechanical 43 43 43 44 45 45 45 45 45 45 45 45 45 45 45 45	34	Keldon Electric Ltd.	71	47	CN Rail	44
JAC Loc 276 36 CMAW Local 1346 65 49 D.M.S. Mechanical Ltd. 42 37 Boilermakers' A.T.A.C. Lodge 64 50 Den Mar Electric Ltd. 41 359 37 Operative Plasterers' & Cement Masons' 36 Centurion Contracting Ltd. 48 D.M.S. Mechanical Ltd. 49 D.M.S. Mechanical Ltd. 40 Den Mar Electric Ltd. 41 Den Mar Electric Ltd.	35	Cairns Electric Ltd.	70	48	Knappett Projects Inc. EA	43
37 Boilermakers' A.T.A.C. Lodge 64 50 Den Mar Electric Ltd. 41 37 Operative Plasterers' & Cement Masons' 64 50 Fleet Maintenance Facility (CB) 41 37 Centurion Contracting Ltd. 64 50 Nechako Mechanical Ltd. 41	35		70	48	Ocean Park Mechanical	43
359 37 Operative Plasterers' & Cement Masons' 37 Centurion Contracting Ltd. 64 50 Fleet Maintenance Facility (CB) 41 64 50 Nechako Mechanical Ltd. 41	36		65	49	D.M.S. Mechanical Ltd.	42
Masons' Centurion Contracting Ltd. 64 50 Nechako Mechanical Ltd. 41	37		64	50	Den Mar Electric Ltd.	41
	37		64	50		
38 Seaspan ULC 62	37	Centurion Contracting Ltd.	64	50	Nechako Mechanical Ltd.	41
	38	Seaspan ULC	62			

Source: Direct Access (results by Sponsor ID).



Table 14 | Sponsors with over 100 Apprenticeship Ranked by **Proportion of Female Apprenticeships (10)**

	Organization Name	Total Number of Apprenticeships	Number of Female Apprenticeships	Percentage
01	I.B.E.W., Local 993	140	33	24%
02	Mazzei Electric Ltd.	120	17	14%
03	District Council 38 Joint Trade Society	347	45	13%
04	Electrical Joint Training Committee	826	102	12%
04	IBEW Local 230	328	40	12%
04	Insulation Industry Apprentice Board	223	27	12%
05	Vancouver Island Piping Industry Joint Training Committee	193	21	11%
06	United Brotherhood of Carp. Local 1598	324	32	10%
07	IUOE Local 115 Training Association	350	28	8%
07	Ironworkers Local 97 Trade Improvement	206	16	8%
80	Pitt Meadows Plbg. & Mechanical Systems 2001 Ltd.	151	11	7%
80	Allwest Electric Ltd.	106	7	7%
09	Corcan - Regional Headquarters (Pacific)	233	14	6%
10	Independent Contractors & Businesses Association	1,181	62	5%
10	Piping Industry Apprenticeship Board	554	26	5%

Source: Direct Access (results by Sponsor ID).

Table 15 | Sponsors¹ with 20 - 99 Apprenticeship Ranked by **Proportion of Female Apprenticeships (10)**

	Organization Name	Total Number of Apprenticeships	Number of Female Apprenticeships	Percentage
01	Suki's Salon	36	34	94%
02	British Columbia Funeral Association	73	55	75%
03	HortEducationBC (HEBC)	31	16	52%
03	Meridian Meats & Seafood Ltd.	23	12	52%
04	Meridian Farm Market Ltd.	28	12	43%
05	White Spot Ltd.	44	16	36%
05	Coastal Cookery	25	9	36%
06	Cactus Restaurants Ltd.	94	32	34%
07	Victoria Shipyards Ltd.	57	19	33%
80	Rapid Auto Glass Ltd.	21	6	29%
09	Apple Electric Ltd.	22	6	27%
10	Kingfisher Boats Inc	23	6	26%

Source: Direct Access (results by Sponsor ID).



^{...} Represents numbers 5 and less. Numbers are masked to protect personal information. In some cases, it is not only necessary to mask one number but also a complementary number because the missing value can be calculated from the total. In these cases, two cells are suppressed so the exact

¹ Sponsors with 19 and under apprenticeships are excluded from the report. To protect personal information many of the numbers reported for would require suppression due to size of the sponsor's apprenticeship population, thereby making the information uninformative.

Table 16 | Sponsors with over 100 Apprenticeship Ranked by Proportion of Female Apprenticeships, Under-Represented Trades¹ (10)

	Organization Name	Total Number of Apprenticeships	Number of Female Apprenticeships in Under- Represented Trades	Percentage
01	I.B.E.W., Local 993	140	33	24%
02	Mazzei Electric Ltd.	120	17	14%
02	District Council 38 Joint Trade Society	347	45	13%
03	Electrical Joint Training Committee	826	102	12%
03	IBEW Local 230	328	40	12%
04	Insulation Industry Apprentice Board	223	27	12%
05	Vancouver Island Piping Industry Joint Training Committee	193	21	11%
05	United Brotherhood of Carp. Local 1598	324	32	10%
06	Ironworkers Local 97 Trade Improvement	206	16	8%
07	IUOE Local 115 Training Association	350	27	8%
80	Pitt Meadows Plbg. & Mechanical Systems 2001 Ltd.	151	11	7%
80	Allwest Electric Ltd.	106	7	7%
80	Independent Contractors & Businesses Association	1,181	61	5%
09	Piping Industry Apprenticeship Board	554	26	5%
09	LMS Employees' Association	216	9	4%
09	Sheet Metal Industry Training Board	394	15	4%
09	Alpine Electric Ltd.	162	6	4%
10	Christian Labour Association Of Canada Direct Access (results by Sponsor ID).	298	11	4%

Table 17 | Sponsors¹ with 20 – 99 Apprenticeship Ranked by Proportion of Female Apprenticeships Under-Represented Trades² (10)

	Organization Name	Total Number of Apprenticeships	Number of Female Apprenticeships in Under- Represented Trades	Percentage
01	Victoria Shipyards Ltd.	57	19	33%
02	Rapid Auto Glass Ltd.	21	6	29%
03	Apple Electric Ltd.	22	6	27%
04	Flynn Canada Ltd			25%
05	Tk'emlups te Secwepemc - Kamloops Indian Band	31	7	23%
06	Ramsay Painting Ltd.	58	13	22%
07	Teck Coal Limited - Fording River Operations	28	6	21%
07	Squamish Nation Trades Centre			21%
80	Crystal Glass Canada Ltd.			19%
09	Kingfisher Boats Inc			17%





Source: Direct Access (results by Sponsor ID). ... Represents numbers 5 and less. These numbers have been masked to ensure protection of personal information. In some cases, it is not only necessary to mask one number but also a complementary number because the missing value can be calculated from the total. In these cases, two cells are suppressed so the exact value of one cell cannot be calculated.

¹ As of July 31, 2020 under-represented trades exclude any trade where 25% or more of the population are female. For 2019/20 and previous years, only the following Red Seal trades were excluded: Baker, Cook, Hairstylist, and Landscape Horticulturist.

	Organization Name	Total Number of Apprenticeships	Number of Female Apprenticeships in Under- Represented Trades	Percentage
09	Belron Canada dba Speedy Glass, Apple Auto Glass and Broco Glass	52	9	17%
09	Westcana Electric Inc.	48	8	17%
10	Seaspan ULC	62	9	15%

Source: Direct Access (results by Sponsor ID).

Table 18 | Sponsors with over 100 Apprenticeship Ranked by **Proportion of Indigenous Apprenticeships (10)**

	Organization Name	Total Number of Apprenticeships	Number of Indigenous Apprenticeships	Percentage
01	Corcan - Regional Headquarters (Pacific)	233	63	27%
02	I.B.E.W., Local 993	140	28	20%
02	Ironworkers Local 97 Trade Improvement	206	41	20%
03	LMS Employees' Association	216	29	13%
04	IUOE Local 115 Training Association	350	42	12%
05	Pitt Meadows Plbg. & Mechanical Systems 2001 Ltd.	151	15	10%
06	Sheet Metal Industry Training Board	394	37	9%
07	Electrical Joint Training Committee	826	69	8%
07	District Council 38 Joint Trade Society	347	28	8%
07	United Brotherhood of Carp. Local 1598	324	26	8%
80	Piping Industry Apprenticeship Board	554	38	7%
80	Christian Labour Association Of Canada	298	20	7%
09	Mazzei Electric Ltd.	120	7	6%
09	IBEW Local 230	328	19	6%
10	Vancouver Island Piping Industry Joint Training Committee	193	9	5%

Source: Direct Access (results by Sponsor ID).



^{...} Represents numbers 5 and less. These numbers have been masked to ensure protection of personal information. In some cases, it is not only necessary to mask one number but also a complementary number because the missing value can be calculated from the total. In these cases, two cells are suppressed so the exact value of one cell cannot be calculated.

¹ Sponsors with 19 and under apprenticeships are excluded from the report. To protect personal information many of the numbers reported for would require suppression due to size of the sponsor's apprenticeship population, thereby making the information uninformative.

² As of July 31, 2020 under-represented trades exclude any trade where 25% or more of the population are female. For 2019/20 and previous years, only the following Red Seal trades were excluded: Baker, Cook, Hairstylist, and Landscape Horticulturist.

Table 19 | Sponsors¹ with 20 – 99 Apprenticeship Ranked by Proportion of Indigenous Apprenticeships (10)

	Organization Name	Total Number of Apprenticeships	Number of Indigenous Apprenticeships	Percentage
01	Prince George Nechako Aboriginal Employment and	25	25	100%
02	Tk'emlups te Secwepemc - Kamloops Indian Band	31	30	97%
03	Squamish Nation Trades Centre	24	23	96%
04	Access Trades	61	56	92%
05	Construction Maintenance & Allied Workers Union Local	60	16	27%
06	CMAW Local 1998	54	14	26%
07	RCABC Educational Foundation	72	18	25%
80	U.B.C.J.A. Local 1370	75	18	24%
09	Strait Projects LTD.	35	8	23%
10	Laing Roofing Ltd.	30	6	20%



Source: Direct Access (results by Sponsor ID).
... Represents numbers 5 and less. These numbers have been masked to ensure the protection of personal information. In some cases, it is not only necessary to mask one number but also a complementary number because the missing value can be calculated from the total. In these cases, two cells are suppressed so the exact value of one cell cannot be calculated.

¹ Sponsors with 19 and under apprenticeships are excluded from the report. To protect personal information many of the numbers reported for would require suppression due to size of the sponsor's apprenticeship population, thereby making the information uninformative.

Table 20 | ITA Apprenticeship Training Seats

	2017/2018	2018/2019	2019/2020	2020/2021 Results to Date	
ITA Training Seats Allocated	20,829	21,061	20,960	21,140	

Table 21 | ITA Allocated Foundation Program Registrations

	2017/2018	2018/2019	2019/2020	2020/2021 Results to Date	
Foundation Participants in ITA-allocated Foundation Programs ¹	4,978	4,706	4,711	Reported March 2021	

¹ Foundation programs are focused primarily on knowledge of essential skills needed to gain entry into a particular occupation.

Table 22 | Capacity Utilization

	2017/2018	2018/2019	2019/2020	2020/2021 Results to Date
Capacity Utilization ¹	89.0%	89.9%	89.6%	Reported March 2021

¹ Capacity utilization is the percent of ITA-allocated apprenticeship and foundation program seats filled by registered participants.



Table 23 - Total Apprenticeships by Trade **Reporting Apprenticeships**

							2020/21 YTD		2020/21 YTD
						2020/21			Indigenous as
	Red				2020/21	YTD	of Total	YTD	% of Total
Trade ¹	Seal	2017/18	2018/19	2019/20	YTD	Female	Trade	Indigenous	Trade
A									
Aircraft Maintenance Technician		135	154	175	161	19	12%	8	5%
Aircraft Structural Technician		34	52	49	48	7	15%		•••
Appliance Service Technician	-	63	54	62	54				•••
Arborist Technician		32	33	33	29	6	21%		
Architectural Sheet Metal Worker		226	228	245	232	12	5%	18	8%
Asphalt Paving/Laydown Technician		35	42	39	22			8	36%
Automotive Glass Technician		191	220	274	282	32	11%	21	7%
Automotive Painter (Automotive Refinishing	-		45	62	50	42	240/		
Technician)		44	46	63	58	12	21%		
Automotive Refinishing Prep Technician		163	165	153	125	14	11%		
Automotive Service Technician	-	2,296	2,284	2,362	2,260	86	4%	119	5%
В	_			2.00		1200			
Baker	-	216	185	161	136	109	80%		
Boilermaker	-	128	74	76	63		***	7	11%
Boom Truck Operator - Folding Boom Unlimited									
Tonnage		-				-	-	-	
Boom Truck Operator - Stiff Boom Unlimited									
Tonnage		-				-	-	-	-
Bricklayer (Mason)	0	116	122	128	114			10	9%
C									
Cabinetmaker (Joiner)	-	345	302	337	305	65	21%	12	4%
Carpenter	•	5,258	5,636	5,658	5,391	356	7%	546	10%
Climbing Arborist	_		10			-	-	-	
Concrete Finisher	•	83	98	96	86			8	9%
Construction Craft Worker (Labourer)	•	244	221	121	88			39	44%
Construction Electrician	-	7,683	7,716	7,577	7,458	534	7%	385	5%
Cook ²	•	2,547	2,470	2,522	2,279	814	36%	292	13%
D									
Dairy Production Technician ³		120	116	113	108	43	40%		
Diesel Engine Mechanic		72	88	93	82				
Drywall Finisher		68	85	79	66	12	18%		
E	-								
Electric Motor System Technician (Winder	0								
Electrician) ⁴		28	23	22	22		***		222
Embalmer				-		-	-	-	
Embalmer And Funeral Director		53	56	48	65	50	77%	6	9%
F		33				30	7770		
Floor Covering Installer		65	58	47	41			2000	(20)
Funeral Director	•	13	19	9	9	7	78%		
		15	15	<u> </u>	9		7676		
G Confitted (Class A)		20	21	22	24				
Gasfitter (Class A) Gasfitter - Class B		29	21	23	24	12	20/	13	20/
Glazier Glass B		370	371	429	407	13	3%	12	3%
	_	298	298	293	268	6	2%	26	10%
Н									
Hairstylist	=	538	523	480	435	400	92%	52	12%
Heavy Duty Equipment Technician	•	1,424	1,618	1,736	1,655	48	3%	147	9%
Heavy Equipment Operator	_	155	174	191	178	38	21%	67	38%
1									
Inboard/Outboard Mechanic		9	8			-	-	-	-
		282	298	326	314	24	8%	14	4%
Industrial Electrician	•				1,268	45	4%	79	6%
Industrial Mechanic (Millwright)	•	1,229	1,331	1,342	1,200				
Industrial Mechanic (Millwright) Instrumentation And Control Technician	•	1,229	1,331						
Industrial Mechanic (Millwright) Instrumentation And Control Technician (Industrial Instrument Mechanic)	•	1,229 230	1,331 193	169	168	10	6%		
Industrial Mechanic (Millwright) Instrumentation And Control Technician (Industrial Instrument Mechanic) Insulator (Heat And Frost)	•	1,229 230 226	1,331 193 230	169 335	168 345	36	6% 10%	19	6%
Industrial Mechanic (Millwright) Instrumentation And Control Technician (Industrial Instrument Mechanic) Insulator (Heat And Frost) Ironworker (Generalist)	0 0	1,229 230 226 157	1,331 193	169	168				6%
Industrial Mechanic (Millwright) Instrumentation And Control Technician (Industrial Instrument Mechanic) Insulator (Heat And Frost)	0 0 0	1,229 230 226	1,331 193 230	169 335	168 345	36	10%	19	6% 17%
Industrial Mechanic (Millwright) Instrumentation And Control Technician (Industrial Instrument Mechanic) Insulator (Heat And Frost) Ironworker (Generalist)	• • • •	1,229 230 226 157	1,331 193 230 179	169 335 195	168 345 189	36 14	10% 7%	19 33	6% 17%
Industrial Mechanic (Millwright) Instrumentation And Control Technician (Industrial Instrument Mechanic) Insulator (Heat And Frost) Ironworker (Generalist)	• • • •	1,229 230 226 157	1,331 193 230 179	169 335 195	168 345 189	36 14	10% 7%	19 33	6% 17% 16%
Industrial Mechanic (Millwright) Instrumentation And Control Technician (Industrial Instrument Mechanic) Insulator (Heat And Frost) Ironworker (Generalist) Ironworker (Reinforcing)	0 0 0 0	1,229 230 226 157 59	1,331 193 230 179 101	169 335 195 301	168 345 189 266	36 14 11	10% 7% 4%	19 33 43	6% 17% 16%
Industrial Mechanic (Millwright) Instrumentation And Control Technician (Industrial Instrument Mechanic) Insulator (Heat And Frost) Ironworker (Generalist) Ironworker (Reinforcing) L Landscape Horticulturist	0 0 0	1,229 230 226 157 59	1,331 193 230 179 101	169 335 195 301	168 345 189 266	36 14 11	10% 7% 4%	19 33 43	 6% 17% 16% 3%







							2020/21 YTD		2020/21 YTD
						2020/21	Female as %	2020/21	Indigenous as
	Red				2020/21	YTD	of Total	YTD	% of Total
Trade ¹	Seal	2017/18	2018/19	2019/20	YTD	Female	Trade	Indigenous	Trade
М									
Machinist	0	276	366	362	342	20	6%	14	4%
Marine Engine Mechanic				-	_	-	_	-	_
Marine Mechanical Technician		56	60	67	63				
Marine Service Technician		80	80	94	88	18	20%	9	10%
Meatcutter		130	115	133	118	31	26%	8	7%
Metal Fabricator (Fitter)	•	441	429	393	388	24	6%	40	10%
Mobile Crane Operator	-	103	82	110	105		***	11	10%
Mobile Crane Operator - Hydraulic 80 Tonnes								307.5	
And Under		20	13	15	12	_		2	
Mobile Crane Operator - Lattice Boom Friction			7.50	0,000					
Crane ⁵		25	11	-		_		_	_
Motor Vehicle Body Repairer (Metal & Paint) -		23	11	17.0	ā		-	-	-
Automotive Collision Repair Technician	•	403	429	442	392	16	4%	11	3%
Motorcycle Mechanic		92	106	111	109	6	6%	8	
Motorcycle Mechanic	-	92	106	111	109	ь	6%	8	7%
P		442	200	277	245	50	470/	20	00/
Painter And Decorator	•	413	390	377	345	58	17%	30	9%
Parts And Warehousing Person 1		95	127	130	115	42	37%	8	7%
Partsperson	•	42	44	36	47	18	38%		
Piledriver And Bridgeworker		85	79	101	103			14	14%
Plumber	-	3,479	3,603	3,613	3,615	142	4%	198	5%
Powerline Technician	-	206	165	139	128			13	10%
Production Horticulturist ⁶		67	67		-	12	-	-	
R									
Railway Car Technician ⁷		99	72	1.5%	-				-
Recreation Vehicle Service Technician	•	68	88	91	80	7	9%		
Refrigeration And Air Conditioning Mechanic	0	1,055	1,194	1,243	1,226	42	3%	41	3%
Residential Building Maintenance Worker		10	39	42	37	7	19%	28	76%
Residential Steep Roofer		17	8			-	-	-	
Rig Technician ⁶	•	148	120					_	
Roofer (Roofer, Damp And Waterproofer)	•	563	547	571	479	8	2%	50	10%
s									
Saw Filer		125	125	112	103			10	10%
Security Systems Technician		114	117	125	120	8	7%		•••
Sheet Metal Worker		796	907	891	869	52	6%	68	8%
Sprinkler Fitter		358	377	672	667	21	3%	43	6%
Steamfitter/Pipefitter		561	486	465	459	38	8%	49	11%
т.		501	1.00	103	100	30	0,1	,,	2270
Tilesetter	-	19	27	26	20		2000		
Tower Crane Operator		43	28	23	26	-			
Transport Trailer Technician		39	33	33	33				
Truck And Transport Mechanic		757	783	827	762	24	3%	34	4%
II.		737	703	027	702	24	3/6	34	470
Utility Arborist		152	144	148	130			15	12%
W		132	144	140	130			15	1270
Water Well Driller		6							
Welder		970	850	866	798	99	12%	100	13%
MANAGEMENT (MONOSCHIE)	_			11720000000	AND DODGE OF	TO THE PARTY OF TH	- A STATE OF THE S	200000000000000000000000000000000000000	
Grand Total		37,703	38,637	39,221	37,437	3,707	10%	2,848	8%

¹Trades without apprenticeship registrations in the past 2 fiscal years (2018/19 - 2019/20) are not included in the list.



² Cook includes both Cook and Professional Cook.

³ Dairy Production Technician has been inactivated as of July 1, 2020.

⁴ Electric Motor System Technician (Winder Electrician) launched a new BC CofQ pathway as of May 1, 2020 and the trade will be de-designated Red Seal on January 1, 2021.

⁵ Mobile Crane Operator – Lattice Boom Friction Crane has been merged into Red Seal Mobile Crane Operator as of July 31, 2019.

⁶ Production Horticulturist trade and apprenticeship pathway for Rig Technician have been deactivated as of December 1, 2019.

⁷ Railway Car Technician has been deactivated as of April 1, 2019.

⁻ indicates zero apprenticeship registrations

^{...} Represents numbers 5 and less. These numbers have been masked to ensure information about an individual is not released. In some cases, it is not only necessary to mask one number but also a complementary number because the missing value can be calculated from the total. In these cases, two cells are supressed so the exact value of one cell cannot be calculated.