


**ITA Performance Measurement Report** 

Updated to September 30, 2016

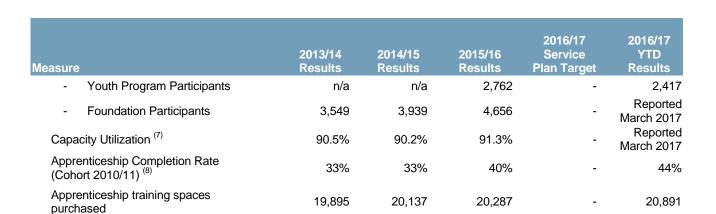




## Service Plan Performance Indicators - September 30, 2016

Measure	2013/14 Results	2014/15 Results	2015/16 Results	2016/17 Service Plan Target	2016/17 YTD Results
Goal 1: Demonstrate increased industry en sponsoring apprentices.	gagement in sk	ills training ar	nd an increased	I number of em	ployers
Total Registered Sponsors (1)	9,548	9,958	10,298	10,500	10,202
Sponsor Value Index (2)	77	77	78	80	Reported March 2017
Goal 2: Demonstrate improved completion represented groups.	rates and trans	ition to emplo	yment for yout	h, adults and ur	nder-
Continuation from Foundation to Apprenticeship <sup>(3)</sup>	54%	57%	53%	58%	49%
Number of Credentials Issued	7,059	7,514	7,640	7,938	3,872
Satisfaction with ITA Credentials: (2)					
- Employers	77	79	80	80	Reported March 2017
- Credential Holders	84	85	83	86	Reported March 2017
Goal 3: Align policies and programs to sup harmonization and mobility.	port the implen	nentation of pr	ovincial and Pa	an-Canadian ap	prentice
100% Implementation of CCDA Harmonized Trades <sup>(4)</sup>	n/a	n/a	100% of preparatory work completed	100%	Reported March 2017
Goal 4: Funding for apprenticeship training demand.	investments a	nd services m	eets labour ma	rket needs and	jobs in
Percentage of ITA-funded Foundation seats in top in-demand trades <sup>(5)</sup>	72%	72%	72%	76%	71%
Miscellaneous Measures					
Total Registered Participants: (Foundation 2016/17 YTD Results not included until March 2017)	41,283	43,370	44,407	-	38,810
- Adult Apprenticeships	33,487	34,934	35,016	-	34,644
- Youth Apprenticeships (SSA) (6)	4,247	4,497	2,176	-	1,934





### Notes:

- (1) The number of employers or organizations acting in the role of apprentice-sponsor. In August 2015, ITA has improved its methodology to track youth participating in trades training programs and as a result, those sponsors who had been attached to the youth ACE IT program are no longer counted in this measure. In addition, ITA's activities to encourage apprentice completion have decreased the sponsor count as some employers are no longer sponsors once their apprentices become certified.
- (2) Since 2012/13, Sentis Market Research has been commissioned by ITA to conduct the survey for this performance measure. Data is collected by combined telephone and online surveys. Industry best practices and quality assurance methodologies are employed throughout the process.
- (3) This measures the percentage of individuals who successfully complete a Foundation program and become an apprentice registered with the ITA 12 months from their Foundation credential achievement date. This includes results for ITA youth program participants from the Secondary School Apprenticeship (SSA) and Accelerated Credit Enrolment in Industry Training (ACE IT) programs, ITA will begin separate measuring of continuation rates from youth programs to apprenticeship, and will add this as a performance measure in the 2017/18 Service Plan.
- (4) Work to harmonize Phase 1 Red Seal trades was significantly completed in 2015/16 in most jurisdictions. Implementation is scheduled to begin September 2016 as directed by the Forum of Labour Market Ministers.
- **(5)** High Opportunity Trades (with Foundation programs) are: Carpenters; Electricians (except industrial and power system); Heavy Equipment Operators (except cranes); Construction Millwrights and Industrial Mechanics; Welders and related machine operators; Heavy Duty Equipment Mechanics; Plumbers; Bakers; Machinists and Machining and Tooling Inspectors; Industrial Electricians; Sheet Metal Workers; Steamfitters-Pipefitters; and Sprinkler System Installers.
- **(6)** In August 2015, ITA has improved its methodology to track youth participating in trades training programs and as a result, participants in the youth ACE IT program will no longer register as youth apprenticeships. Prior year results have not been restated.
- (7) A weighted average of both apprenticeship and foundation program post-secondary seat utilization, reflecting percent of ITA-funded seats filled by registered participants.
- (8) Completion rate is a measure of the number of apprentices who have completed their program and obtained their Certificate of Qualification within 6 years of registration. The completion rate is calculated quarterly and then reported on a cumulative basis throughout the year. In the 2009/10 fiscal year, ITA implemented new software that enabled better tracking of apprentices from the modular welding program and cohorts from that program are now included in completion rate tracking.



## New Apprentice Registrations (1)

	Month Total	Year to Date Total
Fiscal 2013/14 *		15,482
Fiscal 2014/15 *		15,648
Fiscal 2015/16 *		13,240
April 2016	970	970
May 2016	1,068	2,038
June 2016	948	2,986
July 2016	907	3,893
August 2016	735	4,628
September 2016	1,598	6,226

## Credentials Awarded

	Certificate of Qualification		Certificate of Completion	
Year-to-Date	Completed Industry Training Program	Challengers	Foundation <sup>(2)</sup>	Total
Fiscal * 2013/14 as of March 31, 2014	5,845	1,214	5,166	12,225
Fiscal * 2014/15 as of March 31, 2015	6,181	1,333	6,136	13,650
Fiscal * 2015/16 as of March 31, 2016	6,058	1,582	6,628	14,268
Fiscal * 2016/17 as of September 30, 2016	3,044	828	4,378	8,250

## \* APRIL 1 - MARCH 31

<sup>(1)</sup> ITA program revisions to Welder C (January 2014) and Hairstylist (April 2016), now categorize registrations as Foundation participants. ITA has improved its methodology (September 2015) to track youth participating in trades training programs and as a result, participants in the youth ACE IT program are no longer included in the Apprentice registrations count.

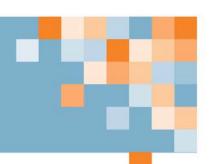
<sup>(2)</sup> Successful completers of Foundation Programs, from all designated Foundation Program providers, are issued a Certificate of Completion and receive credit towards an apprenticeship.



## Active Apprenticeships by Industry Training Program As of September 30, 2016

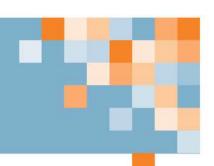
Industry Training Program	Number of Active Apprenticeships	Number of Active Youth (SSA) Apprenticeships <sup>1</sup>
Aircraft Maintenance Technician	151	2
Aircraft Structural Technician	60	-
Appliance Service Technician	66	3
Arborist Technician	36	1
Architectural Sheet Metal Worker	198	3
Asphalt Paving/Laydown Technician	42	-
Automotive Glass Technician	119	5
Automotive Painter (Automotive Refinishing Technician)	40	-
Automotive Refinishing Prep Technician	140	18
Automotive Service Technician	2,015	125
Baker	327	13
Boilermaker (Construction Boilermaker)	137	-
Boom Truck Operator - Folding Boom unlimited tonnage	2	-
Boom Truck Operator - Stiff Boom unlimited tonnage	8	-
Bricklayer (Mason)	132	8
Cabinetmaker (Joiner)	293	24
Carpenter	4,632	280
Climbing Arborist	6	-
Concrete Finisher (Cement Mason)	105	3
Construction Craft Worker (Labourer)	250	12
Construction Electrician	7,510	227
Cook	7	-
Dairy Production Technician	115	104
Diesel Engine Mechanic	61	1
Domestic/Commercial Gasfitter (Class B)	284	8





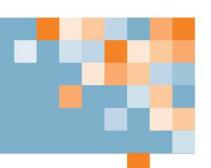
Industry Training Program	Number of Active Apprenticeships	Number of Active Youth (SSA) Apprenticeships <sup>1</sup>
Drywall Finisher	56	3
Electric Motor System Technician (Winder Electrician)	31	-
Embalmer	2	-
Embalmer and Funeral Director	60	-
Floor Covering Installer	58	4
Funeral Director	18	-
Gasfitter (Class A)	13	-
Glazier	253	5
Hairstylist	816	99
Heating Technician	6	2
Heavy Duty Equipment Technician	1,367	88
Heavy Equipment Operator	282	21
Inboard/Outboard Mechanic	22	-
Industrial Electrician	217	1
Industrial Mechanic (Millwright)	1,253	35
Instrumentation and Control Technician (Industrial Instrument Mechanic)	310	2
Insulator (Heat and Frost) (Heat & Frost Insulator)	165	1
Ironworker (Generalist)	204	2
Ironworker (Reinforcing)	61	3
Landscape Horticulturist	251	19
Lather (Interior Systems Mechanic) (Wall & Ceiling Installer)	220	2
Locksmith	17	-
Lumber Manufacturing Industry - Benchperson	1	-
Machinist	314	12
Marine Fitter	2	-
Marine Mechanical Technician	56	2
Marine Service Technician	76	-
Meatcutter	109	17





Industry Training Program	Number of Active Apprenticeships	Number of Active Youth (SSA) Apprenticeships <sup>1</sup>
Metal Fabricator (Fitter)	463	27
Mobile Crane Operator - Hydraulic 80 tonnes and under	28	-
Mobile Crane Operator - Hydraulic unlimited tonnage	10	-
Mobile Crane Operator - Lattice Boom Friction Crane	100	-
Mobile Crane Operator - Lattice Boom Hydraulic Crane  Motor Vehicle Body Repairer (Metal & Paint) - Automotive Collision	1	-
Repair Technician	322	31
Motorcycle Mechanic	88	3
Painter And Decorator	347	17
Parts and Warehousing Person 1	92	19
Partsperson	50	-
Petroleum Equipment Installer	7	-
Petroleum Equipment Service Technician	15	-
Piledriver And Bridgeworker	101	-
Plumber	3,124	123
Power Line Technician	268	1
Production Horticulturist	98	80
Professional Cook	2,646	274
Railway Car Technician	5	-
Recreation Vehicle Service Technician	68	3
Refrigeration and Air Conditioning Mechanic (Refrigeration Mechanic)	990	20
Residential Building Maintenance Worker	13	-
Residential Framing Technician	2	-
Residential Steep Roofer	40	-
Rig Technician	311	-
Roofer (Roofer, Damp and Waterproofer)	430	15
Saw Filer	124	1
Security Systems Technician	110	1
Sheet Metal Worker	670	15





Industry Training Program	Number of Active Apprenticeships	Number of Active Youth (SSA) Apprenticeships <sup>1</sup>
Sprinkler System Installer	346	8
Steamfitter-Pipefitter	696	4
Tilesetter	16	3
Tool and Die Maker	1	-
Tower Crane Operator	34	-
Transport Trailer Technician	25	1
Truck and Transport Mechanic	739	52
Utility Arborist	138	3
Water Well Driller	8	3
Welder	1,172	75
Grand Total	36,674	1,934

## Note:

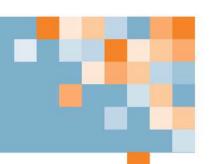
1. In August 2015, ITA has improved its methodology to track youth participating in trades training programs and as a result, future participants in the youth ACE IT program will no longer register as youth apprenticeships. ACE IT apprenticeships will be phased out over the next 6 months and the Number of Active Youth Apprenticeships will continue to represent SSA apprenticeships.



# New Apprenticeship Registrations by Industry Training Program Fiscal\* 2016/17 – Registered September, 2016

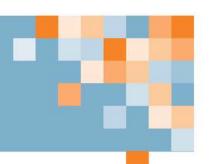
Industry Training Program	Number of New Apprenticeships
Aircraft Maintenance Technician	8
Aircraft Structural Technician	1
Arborist Technician	3
Architectural Sheet Metal Worker	8
Asphalt Paving/Laydown Technician	2
Automotive Glass Technician	3
Automotive Painter (Automotive Refinishing Technician)	2
Automotive Refinishing Prep Technician	7
Automotive Service Technician	67
Baker	11
Bricklayer (Mason)	2
Cabinetmaker (Joiner)	7
Carpenter	226
Concrete Finisher (Cement Mason)	2
Construction Craft Worker (Labourer)	8
Construction Electrician	259
Dairy Production Technician	3
Diesel Engine Mechanic	1
Domestic/Commercial Gasfitter (Class B)	12
Drywall Finisher	1
Electric Motor System Technician (Winder Electrician)	1
Embalmer and Funeral Director	2
Floor Covering Installer	5
Funeral Director	3





Industry Training Program	Number of New Apprenticeships
Glazier	12
Hairstylist	65
Heavy Duty Equipment Technician	35
Heavy Equipment Operator	13
Industrial Electrician	10
Industrial Mechanic (Millwright)	37
Instrumentation and Control Technician (Industrial Instrument Mechanic)	7
Insulator (Heat and Frost) (Heat & Frost Insulator)	4
Ironworker (Generalist)	1
Landscape Horticulturist	14
Lather (Interior Systems Mechanic) (Wall & Ceiling Installer)	8
Machinist	9
Marine Mechanical Technician	5
Marine Service Technician	11
Meatcutter	4
Metal Fabricator (Fitter)	8
Mobile Crane Operator - Hydraulic 80 tonnes and under	4
Mobile Crane Operator - Hydraulic unlimited tonnage	1
Mobile Crane Operator - Lattice Boom Friction Crane	2
Motor Vehicle Body Repairer (Metal & Paint) - Automotive Collision Repair Technician	17
Motorcycle Mechanic	6
Painter And Decorator	18
Parts and Warehousing Person 1	9
Partsperson	6
Piledriver And Bridgeworker	2
Plumber	148
Production Horticulturist	5
Professional Cook	263
Recreation Vehicle Service Technician	2





Industry Training Program	Number of New Apprenticeships
Refrigeration and Air Conditioning Mechanic (Refrigeration Mechanic)	39
Rig Technician	1
Roofer (Roofer, Damp and Waterproofer)	21
Saw Filer	4
Security Systems Technician	17
Sheet Metal Worker	31
Sprinkler System Installer	12
Steamfitter-Pipefitter	19
Tower Crane Operator	3
Transport Trailer Technician	1
Truck and Transport Mechanic	19
Utility Arborist	2
Water Well Driller	3
Welder	56
Grand Total	1,598

<sup>\*</sup> April 1 - March 31