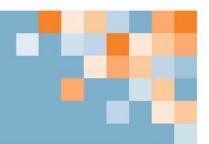


ITA Performance Measurement Report Updated to October 31, 2016

YOUR TICKET.

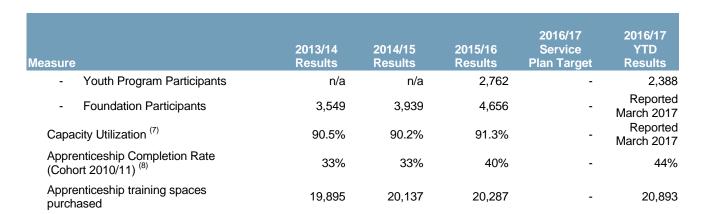




## Service Plan Performance Indicators - October 31, 2016

Measure	2013/14 Results	2014/15 Results	2015/16 Results	2016/17 Service Plan Target	2016/17 YTD Results
Goal 1: Demonstrate increased industry eng sponsoring apprentices.	gagement in sk	ills training an	d an increased	number of em	ployers
Total Registered Sponsors (1)	9,548	9,958	10,298	10,500	10,254
Sponsor Value Index (2)	77	77	78	80	Reported March 2017
Goal 2: Demonstrate improved completion r represented groups.	ates and trans	ition to employ	yment for youth	ո, adults and ur	nder-
Continuation from Foundation to Apprenticeship <sup>(3)</sup>	54%	57%	53%	58%	49%
Number of Credentials Issued	7,059	7,514	7,640	7,938	4,340
Satisfaction with ITA Credentials: (2)					
- Employers	77	79	80	80	Reported March 2017
- Credential Holders	84	85	83	86	Reported March 2017
Goal 3: Align policies and programs to suppharmonization and mobility.	oort the implem	entation of pro	ovincial and Pa	n-Canadian ap	prentice
100% Implementation of CCDA Harmonized Trades <sup>(4)</sup>	n/a	n/a	100% of preparatory work completed	100%	Reported March 2017
Goal 4: Funding for apprenticeship training demand.	investments ar	nd services me	eets labour ma	rket needs and	jobs in
Percentage of ITA-funded Foundation seats in top in-demand trades <sup>(5)</sup>	72%	72%	72%	76%	71%
Miscellaneous Measures					
Total Registered Participants: (Foundation 2016/17 YTD Results not included until March 2017)	41,283	43,370	44,407	-	38,908
- Adult Apprenticeships	33,487	34,934	35,016	-	34,777
- Youth Apprenticeships (SSA) (6)	4,247	4,497	2,176	-	1,942





### Notes:

- (1) The number of employers or organizations acting in the role of apprentice-sponsor. In August 2015, ITA has improved its methodology to track youth participating in trades training programs and as a result, those sponsors who had been attached to the youth ACE IT program are no longer counted in this measure. In addition, ITA's activities to encourage apprentice completion have decreased the sponsor count as some employers are no longer sponsors once their apprentices become certified.
- (2) Since 2012/13, Sentis Market Research has been commissioned by ITA to conduct the survey for this performance measure. Data is collected by combined telephone and online surveys. Industry best practices and quality assurance methodologies are employed throughout the process.
- (3) This measures the percentage of individuals who successfully complete a Foundation program and become an apprentice registered with the ITA 12 months from their Foundation credential achievement date. This includes results for ITA youth program participants from the Secondary School Apprenticeship (SSA) and Accelerated Credit Enrolment in Industry Training (ACE IT) programs. ITA will begin separate measuring of continuation rates from youth programs to apprenticeship, which will be reported through a separate Youth report.
- **(4)** Work to harmonize Phase 1 Red Seal trades was significantly completed in 2015/16 in most jurisdictions. Implementation is scheduled to begin September 2016 as directed by the Forum of Labour Market Ministers.
- (5) High Opportunity Trades (with Foundation programs) are: Carpenters; Electricians (except industrial and power system); Heavy Equipment Operators (except cranes); Construction Millwrights and Industrial Mechanics; Welders and related machine operators; Heavy Duty Equipment Mechanics; Plumbers; Bakers; Machinists and Machining and Tooling Inspectors; Industrial Electricians; Sheet Metal Workers; Steamfitters-Pipefitters; and Sprinkler System Installers.
- **(6)** In August 2015, ITA has improved its methodology to track youth participating in trades training programs and as a result, participants in the youth ACE IT program will no longer register as youth apprenticeships. Prior year results have not been restated.
- (7) A weighted average of both apprenticeship and foundation program post-secondary seat utilization, reflecting percent of ITA-funded seats filled by registered participants.
- (8) Completion rate is a measure of the number of apprentices who have completed their program and obtained their Certificate of Qualification within 6 years of registration. The completion rate is calculated quarterly and then reported on a cumulative basis throughout the year. In the 2009/10 fiscal year, ITA implemented new software that enabled better tracking of apprentices from the modular welding program and cohorts from that program are now included in completion rate tracking.





## New Apprentice Registrations (1)

	Month Total	Year to Date Total
Fiscal 2013/14 *		15,482
Fiscal 2014/15 *		15,648
Fiscal 2015/16 *		13,240
April 2016	970	970
May 2016	1,068	2,038
June 2016	948	2,986
July 2016	907	3,893
August 2016	735	4,628
September 2016	1,598	6,226
October 2016	1,104	7,330

## Credentials Awarded

	Certificate of Qualification		Certificate of Completion	
Year-to-Date	Completed Industry Training Program	Challengers	Foundation <sup>(2)</sup>	Total
Fiscal * 2013/14 as of March 31, 2014	5,845	1,214	5,166	12,225
Fiscal * 2014/15 as of March 31, 2015	6,181	1,333	6,136	13,650
Fiscal * 2015/16 as of March 31, 2016	6,058	1,582	6,628	14,268
Fiscal * 2016/17 as of October 31, 2016	3,408	932	4,764	9,104

## \* APRIL 1 – MARCH 31

<sup>(1)</sup> ITA program revisions to Welder C (January 2014) and Hairstylist (April 2016), now categorize registrations as Foundation participants. ITA has improved its methodology (September 2015) to track youth participating in trades training programs and as a result, participants in the youth ACE IT program are no longer included in the Apprentice registrations count.

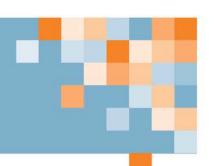
<sup>(2)</sup> Successful completers of Foundation Programs, from all designated Foundation Program providers, are issued a Certificate of Completion and receive credit towards an apprenticeship.



## Active Apprenticeships by Industry Training Program As of October 31, 2016

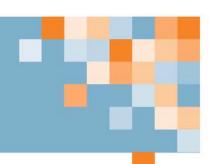
Industry Training Program	Number of Active Apprenticeships	Number of Active Youth (SSA) Apprenticeships <sup>1</sup>
Aircraft Maintenance Technician	157	2
Aircraft Structural Technician	59	-
Appliance Service Technician	67	3
Arborist Technician	38	1
Architectural Sheet Metal Worker	206	3
Asphalt Paving/Laydown Technician	33	-
Automotive Glass Technician	129	5
Automotive Painter (Automotive Refinishing Technician)	34	-
Automotive Refinishing Prep Technician	140	17
Automotive Service Technician	2,043	125
Baker	333	13
Boilermaker (Construction Boilermaker)	136	-
Boom Truck Operator - Folding Boom unlimited tonnage	2	-
Boom Truck Operator - Stiff Boom unlimited tonnage	9	-
Bricklayer (Mason)	128	7
Cabinetmaker (Joiner)	298	24
Carpenter	4,728	289
Climbing Arborist	4	-
Concrete Finisher (Cement Mason)	103	3
Construction Craft Worker (Labourer)	263	12
Construction Electrician	7,506	232
Cook	7	-
Dairy Production Technician	108	97
Diesel Engine Mechanic	58	1
Domestic/Commercial Gasfitter (Class B)	285	8





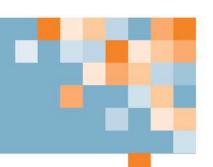
Industry Training Program	Number of Active Apprenticeships	Number of Active Youth (SSA) Apprenticeships <sup>1</sup>
Drywall Finisher	55	4
Electric Motor System Technician (Winder Electrician)	34	-
Embalmer	2	-
Embalmer and Funeral Director	58	-
Floor Covering Installer	58	4
Funeral Director	16	-
Gasfitter (Class A)	14	-
Glazier	254	4
Hairstylist	797	94
Heating Technician	6	2
Heavy Duty Equipment Technician	1,351	93
Heavy Equipment Operator	291	21
Inboard/Outboard Mechanic	21	-
Industrial Electrician	223	1
Industrial Mechanic (Millwright) Instrumentation and Control Technician (Industrial Instrument Mechanic)	1,253 289	33
Insulator (Heat and Frost) (Heat & Frost Insulator)	172	1
Ironworker (Generalist)	194	2
Ironworker (Reinforcing)	56	3
Landscape Horticulturist	253	20
Lather (Interior Systems Mechanic) (Wall & Ceiling Installer)	225	3
Locksmith	14	-
Lumber Manufacturing Industry - Benchperson	1	-
Machinist	306	12
Marine Fitter	2	-
Marine Mechanical Technician	54	2
Marine Service Technician	76	-
Meatcutter	107	17





Industry Training Program	Number of Active Apprenticeships	Number of Active Youth (SSA) Apprenticeships <sup>1</sup>
Metal Fabricator (Fitter)	470	27
Mobile Crane Operator - Hydraulic 80 tonnes and under	28	-
Mobile Crane Operator - Hydraulic unlimited tonnage	9	-
Mobile Crane Operator - Lattice Boom Friction Crane	96	-
Mobile Crane Operator - Lattice Boom Hydraulic Crane	1	-
Motor Vehicle Body Repairer (Metal & Paint) - Automotive Collision Repair Technician	323	29
Motorcycle Mechanic	87	4
Painter And Decorator	346	15
Parts and Warehousing Person 1	93	19
Partsperson	49	-
Petroleum Equipment Installer	7	-
Petroleum Equipment Service Technician	15	-
Piledriver And Bridgeworker	108	-
Plumber	3,177	126
Power Line Technician	261	1
Production Horticulturist	92	74
Professional Cook	2,662	278
Railway Car Technician	5	-
Recreation Vehicle Service Technician	70	3
Refrigeration and Air Conditioning Mechanic (Refrigeration Mechanic)	1,012	21
Residential Building Maintenance Worker	12	-
Residential Framing Technician	2	-
Residential Steep Roofer	37	-
Rig Technician	292	-
Roofer (Roofer, Damp and Waterproofer)	433	15
Saw Filer	125	1
Security Systems Technician	111	1
Sheet Metal Worker	677	15





Industry Training Program	Number of Active Apprenticeships	Number of Active Youth (SSA) Apprenticeships <sup>1</sup>
Sprinkler System Installer	344	8
Steamfitter-Pipefitter	682	4
Tilesetter	15	3
Tool and Die Maker	1	-
Tower Crane Operator	35	-
Transport Trailer Technician	24	1
Truck and Transport Mechanic	739	52
Utility Arborist	136	3
Water Well Driller	9	3
Welder	1,173	79
Grand Total	36,814	1,942

## Note:

1. In August 2015, ITA has improved its methodology to track youth participating in trades training programs and as a result, future participants in the youth ACE IT program will no longer register as youth apprenticeships. ACE IT apprenticeships will be phased out and the Number of Active Youth Apprenticeships will continue to represent SSA apprenticeships.

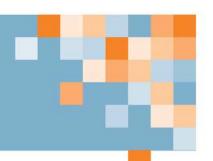




# New Apprenticeship Registrations by Industry Training Program Fiscal\* 2016/17 – Registered October, 2016

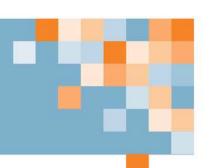
Industry Training Program	Number of New Apprenticeships
Aircraft Maintenance Technician	8
Appliance Service Technician	1
Arborist Technician	2
Architectural Sheet Metal Worker	9
Asphalt Paving/Laydown Technician	1
Automotive Glass Technician	11
Automotive Refinishing Prep Technician	8
Automotive Service Technician	60
Baker	8
Bricklayer (Mason)	1
Cabinetmaker (Joiner)	7
Carpenter	154
Construction Craft Worker (Labourer)	26
Construction Electrician	142
Dairy Production Technician	1
Domestic/Commercial Gasfitter (Class B)	11
Electric Motor System Technician (Winder Electrician)	2
Floor Covering Installer	1
Gasfitter (Class A)	2
Glazier	10
Hairstylist	11
Heavy Duty Equipment Technician	33
Heavy Equipment Operator	15
Industrial Electrician	8





Industry Training Program	Number of New Apprenticeships
Industrial Mechanic (Millwright)	20
Instrumentation and Control Technician (Industrial Instrument Mechanic)	7
Insulator (Heat and Frost) (Heat & Frost Insulator)	8
Ironworker (Generalist)	1
Ironworker (Reinforcing)	2
Landscape Horticulturist	8
Lather (Interior Systems Mechanic) (Wall & Ceiling Installer)	16
Machinist	2
Marine Service Technician	2
Meatcutter	3
Metal Fabricator (Fitter)	8
Mobile Crane Operator - Lattice Boom Friction Crane	2
Motor Vehicle Body Repairer (Metal & Paint) - Automotive Collision Repair Technician	12
Motorcycle Mechanic	1
Painter And Decorator	13
Parts and Warehousing Person 1	4
Partsperson	4
Piledriver And Bridgeworker	4
Plumber	93
Power Line Technician	1
Production Horticulturist	1
Professional Cook	175
Recreation Vehicle Service Technician	2
Refrigeration and Air Conditioning Mechanic (Refrigeration Mechanic)	30
Rig Technician	1
Roofer (Roofer, Damp and Waterproofer)	13
Saw Filer	6
Security Systems Technician	2
Sheet Metal Worker	17





Industry Training Program	Number of New Apprenticeships
Sprinkler System Installer	8
Steamfitter-Pipefitter	14
Tower Crane Operator	2
Truck and Transport Mechanic	13
Utility Arborist	3
Welder	74
Grand Total	1,104

<sup>\*</sup> April 1 - March 31