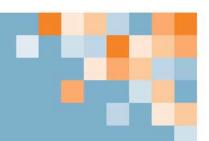




ITA Performance Measurement Report Updated to August 31, 2015

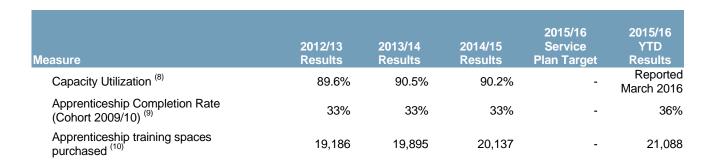




Service Plan Performance Indicators – August 31, 2015

Measure	2012/13 Results	2013/14 Results	2014/15 Results	2015/16 Service Plan Target	2015/16 YTD Results
Goal 1: Demonstrate increased industry eng apprentices	agement in ski	lls training and	d number of en	nployers spons	oring
Sponsor Value Index (1)	76	77	77	78	Reported March 2016
Total Registered Sponsors (2)	9,188	9,548	9,958	10,500	9,965
Goal 2: Align funding for apprenticeship trai demand	ning investmer	nts and service	es to meet labo	our market need	s and jobs in
Percentage of ITA Funded Foundation Seats in Top 10 In-Demand Trades (3)	72% (2013/14)	72%	72%	74%	72%
Number of Credentials Issued	8,042	7,059	7,514	8,000	3,563
Goal 3: Align policies and programs to suppincluding apprentice harmonization and mob Implementation of Harmonized Red Seal Trades (4)			ovincial and Pa	n-Canadian init	Reported March 2016
Goal 4: Demonstrate improved outcomes included and under-represented groups. Satisfaction with ITA Credentials (5)	cluding comple	etion rates and	transition to e	mployment for	youth, adults
- Employers	78	77	79	80	Reported March 2016
- Credential holders	86	84	85	86	Reported March 2016
Continuation from Foundation to Apprenticeship ⁽⁶⁾	51%	54%	57%	53%	55%
Miscellaneous Measures					
Total Registered Participants: (Foundation 2015/16 YTD Results not included until March 2016)	38,633	41,283	43,370	-	38,081
- Adult Participants	31,703	33,487	34,934	-	35,061
- Youth Participants (7)	3,338	4,247	4,497	-	3,020
- Foundation Participants	3,592	3,549	3,939	-	Reported March 2016





Notes:

- (1) An indication of the value attached to apprenticeship and sponsorship outcomes by sponsors of apprentices. Survey based measurement on a 100-point index.
- (2) The number of employers or organizations acting in the role of apprentice-sponsor. In August 2015, ITA has improved its methodology to track youth participating in trades training programs and as a result, those sponsors who had been attached to the youth ACE IT program are no longer counted in this measure. In addition, ITA's activities to encourage apprentice completion have decreased the sponsor count as some employers are no longer sponsors once their apprentices become certified.
- (3) Top 10 Trades in Demand (with Foundation programs) are: Carpenters; Heavy Equipment Operators (except cranes); Electricians (except industrial and power system); Welders and related machine operators; Steamfitters-Pipefitters; Sprinkler System Installers; Construction Millwrights and Industrial Mechanics; Heavy-Duty Equipment Mechanics; Plumbers; and Bakers.
- (4) Data Source: Canadian Council of Directors of Apprenticeship (CCDA), New West Partnership, Pan-Canadian Apprenticeship Mobility Protocol.
- (5) Is an indication of the value attached to the primary system outcome by its two customer groups. Survey based measurement on a 100-point index.
- **(6)** This measures the percentage of individuals who successfully complete a Foundation program and become an apprentice registered with the ITA 12 months from their Foundation credential achievement date.
- (7) Secondary School Apprenticeship program registration rule was changed in January 2014 to comply with the province's definition: students are considered to be youth up to the end of the current school year in which they turn 19 years old. Prior year results have not been restated.
- (8) A weighted average of both apprenticeship and foundation program post-secondary seat utilization, reflecting percent of ITA-funded seats filled by registered participants.
- (9) Completion rate is a measure of the number of apprentices who have completed their program and obtained their Certificate of Qualification within 6 years of registration. The completion rate is calculated quarterly and then reported on a cumulative basis throughout the year. In the 2009/10 fiscal year, ITA implemented new software that enabled better tracking of apprentices from the modular welding program and cohorts from that program are now included in completion rate tracking.
- (10) As a result of the new Welder Foundation program, training spaces provided through the former Welder C program are now counted in the Foundation spaces rather than counted in the Apprenticeship training spaces. Prior year results have been updated for consistency.





New Apprentice Registrations

	Month Total	Year to Date Total
Fiscal 2012/13 *		15,461
Fiscal 2013/14 *		15,482
Fiscal 2014/15 *		15,648
April 2015	923	923
May 2015	1,186	2,109
June 2015	1,207	3,316
July 2015	1,000	4,316
August 2015	984	5,300

Credentials Awarded

	Certificate of Qualification		Certificate of Completion	
Year-to-Date	Completed Industry Training Program	Challengers	Foundation ⁽¹⁾	Total
Fiscal * 2012/13 as of March 31, 2013	6,620	1,422	4,948	12,990
Fiscal * 2013/14 as of March 31, 2014	5,845	1,214	5,166	12,225
Fiscal * 2014/15 as of March 31, 2015	6,181	1,333	6,136	13,650
Fiscal * 2015/16 as of August 31, 2015	2,824	739	3,604	7,167

^{*} APRIL 1 - MARCH 31

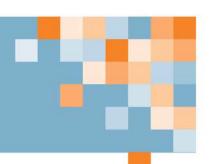
⁽¹⁾ Successful completers of Foundation Programs are issued a Certificate of Completion and receive credit towards an apprenticeship.



Active Apprenticeships by Industry Training Program As of August 31, 2015

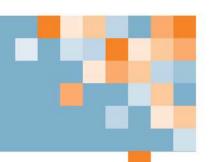
Industry Training Program	Number of Active Apprenticeships	Number of Active Youth Apprenticeships ¹
Aircraft Maintenance Technician	172	10
Aircraft Structural Technician	65	-
Appliance Service Technician	65	1
Arborist Technician	32	-
Architectural Sheet Metal Worker	225	2
Asphalt Paving/Laydown Technician	32	-
Automotive Glass Technician	89	4
Automotive Painter (Automotive Refinishing Technician)	42	-
Automotive Refinishing Prep Technician	165	34
Automotive Service Technician	2,209	363
Baker	229	16
Boilermaker (Construction Boilermaker)	135	-
Boom Truck Operator - Folding Boom unlimited tonnage	1	-
Boom Truck Operator - Stiff Boom unlimited tonnage	10	-
Bricklayer (Mason)	170	21
Cabinetmaker (Joiner)	316	24
Carpenter	4,377	398
Climbing Arborist	8	-
Community Antenna TV Technician	1	-
Concrete Finisher (Cement Mason)	138	3
Construction Craft Worker	217	33
Construction Electrician (Electrician)	7,466	323
Cook	6	-
Dairy Production Technician	118	100
Dairy Production Technician 2	1	-





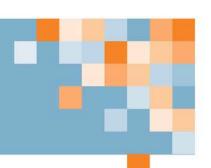
Industry Training Program	Number of Active Apprenticeships	Number of Active Youth Apprenticeships ¹
Diesel Engine Mechanic	91	15
Domestic/Commercial Gasfitter (Class B)	250	6
Drywall Finisher	63	8
Electric Motor System Technician (Winder Electrician)	33	-
Embalmer	4	-
Embalmer and Funeral Director	50	-
Floor Covering Installer	45	3
Funeral Director	9	-
Gasfitter (Class A)	28	-
Glazier	310	10
Hairstylist (Cosmetologist)	1,005	292
Heating Technician	24	2
Heavy Duty Equipment Technician	1,511	121
Heavy Equipment Operator	466	16
Inboard/Outboard Mechanic	28	1
Industrial Electrician	177	-
Industrial Mechanic (Millwright)	1,348	57
Instrumentation and Control Technician (Industrial Instrument Mechanic)	349	9
Insulator (Heat and Frost) (Heat & Frost Insulator)	185	-
Ironworker (Generalist)	233	4
Ironworker (Reinforcing)	62	-
Landscape Horticulturist	273	17
Lather (Interior Systems Mechanic) (Wall & Ceiling Installer)	213	5
Locksmith	29	1
Log Builder	1	-
Lumber Manufacturing Industry - Benchperson	1	-
Machinist	332	18
Marine Fitter	14	-





Industry Training Program	Number of Active Apprenticeships	Number of Active Youth Apprenticeships ¹
Marine Mechanical Technician	32	1
Marine Service Technician	66	4
Meatcutter	119	24
Metal Fabricator (Fitter)	552	51
Mobile Crane Operator - Hydraulic 80 tonnes and under	41	-
Mobile Crane Operator - Hydraulic unlimited tonnage	14	-
Mobile Crane Operator - Lattice Boom Friction Crane	111	-
Mobile Crane Operator - Lattice Boom Hydraulic Crane	8	-
Motor Vehicle Body Repairer (Metal & Paint) - Automotive Collision Repair Technician	309	28
Motorcycle Mechanic	87	5
Oil Heat System Technician	1	-
Painter And Decorator	389	14
Parts and Warehousing Person 1	101	18
Partsperson	61	-
Petroleum Equipment Installer	8	-
Petroleum Equipment Service Technician	17	-
Piledriver And Bridgeworker	101	1
Plumber	2,946	155
Power Line Technician	303	-
Production Horticulturist	104	82
Professional Cook	2,780	431
Railway Car Technician	79	-
Recreation Vehicle Service Technician	60	1
Refrigeration and Air Conditioning Mechanic (Refrigeration Mechanic)	872	28
Residential Building Maintenance Worker	12	2
Residential Framing Technician	3	-
Residential Steep Roofer	42	-
Rig Technician	529	-





Industry Training Program	Number of Active Apprenticeships	Number of Active Youth Apprenticeships ¹
Roofer (Roofer, Damp and Waterproofer)	425	9
Saw Filer	103	-
Security Systems Technician	82	-
Sheet Metal Worker	630	18
Sprinkler System Installer	324	3
Steamfitter-Pipefitter	804	18
Tilesetter	21	2
Tool and Die Maker	2	-
Tower Crane Operator	35	-
Transport Trailer Technician	34	1
Truck and Transport Mechanic	740	46
Utility Arborist	150	5
Water Well Driller	5	1
Welder	1,556	155
Grand Total	38,081	3,020

Note:

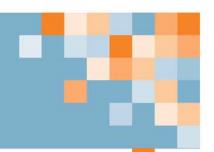
1. The number of active youth apprenticeships measures the number of youth apprenticeships participating in the ACE IT and SSA programs in the reporting period. Total number of active youth apprenticeships (3,020) = youth apprenticeships in ACE IT (1,272) plus youth apprenticeships in SSA (1,841) less youth registered in both ACE IT and SSA programs (93).



New Apprenticeship Registrations by Industry Training Program Fiscal* 2015/16 – Registered August, 2015

Industry Training Program	Number of New Apprenticeships
Aircraft Maintenance Technician	1
Arborist Technician	2
Architectural Sheet Metal Worker	8
Automotive Glass Technician	4
Automotive Painter (Automotive Refinishing Technician)	3
Automotive Refinishing Prep Technician	3
Automotive Service Technician	47
Baker	18
Bricklayer (Mason)	1
Cabinetmaker (Joiner)	4
Carpenter	91
Construction Electrician (Electrician)	149
Dairy Production Technician	2
Diesel Engine Mechanic	1
Domestic/Commercial Gasfitter (Class B)	17
Drywall Finisher	6
Embalmer	1
Embalmer and Funeral Director	13
Floor Covering Installer	1
Funeral Director	3
Gasfitter (Class A)	1
Glazier	4
Hairstylist (Cosmetologist)	11
Heating Technician	1

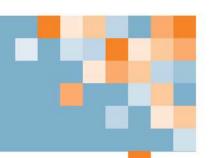




Industry Training Program	Number of New Apprenticeships
Heavy Duty Equipment Technician	32
Heavy Equipment Operator	31
Industrial Electrician	2
Industrial Mechanic (Millwright) Instrumentation and Control Technician (Industrial Instrument Mechanic)	27 6
Insulator (Heat and Frost) (Heat & Frost Insulator)	4
Ironworker (Generalist)	6
Landscape Horticulturist	7
Lather (Interior Systems Mechanic) (Wall & Ceiling Installer)	20
Machinist	8
Marine Mechanical Technician	3
Marine Service Technician	4
Meatcutter	4
Metal Fabricator (Fitter)	20
Mobile Crane Operator - Hydraulic unlimited tonnage	1
Mobile Crane Operator - Lattice Boom Friction Crane	1
Mobile Crane Operator - Lattice Boom Hydraulic Crane	1
Motor Vehicle Body Repairer (Metal & Paint) - Automotive Collision Repair Technician	8
Motorcycle Mechanic	3
Painter And Decorator	17
Parts and Warehousing Person 1	8
Partsperson	4
Piledriver And Bridgeworker	1
Plumber	64
Production Horticulturist	3
Professional Cook	138
Refrigeration and Air Conditioning Mechanic (Refrigeration Mechanic)	28
Rig Technician	13







Industry Training Program	Number of New Apprenticeships
Roofer (Roofer, Damp and Waterproofer)	8
Saw Filer	1
Sheet Metal Worker	15
Sprinkler System Installer	8
Steamfitter-Pipefitter	17
Tower Crane Operator	5
Transport Trailer Technician	2
Truck and Transport Mechanic	6
Utility Arborist	14
Welder	52
Grand Total	984

^{*} April 1 - March 31