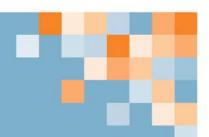


# ita YOUR TICKET.

ITA Performance Measurement Report Updated to April 30, 2015





## Service Plan Performance Indicators - April 30, 2015

| Measure   | 2012/13<br>Results   | 2013/14<br>Results | 2014/15<br>Results | 2015/16<br>Service<br>Plan Target | 2015/16<br>YTD<br>Results |
|---|----------------------|--------------------|--------------------|-----------------------------------|---------------------------|
| Goal 1: Demonstrate increased industry eng apprentices  | agement in ski       | lls training and   | d number of en     | nployers spons                    | soring                    |
| Sponsor Value Index (1)   | 76                   | 77                 | 77                 | 78                                | Reported<br>March 2016    |
| Total Registered Sponsors (2)   | 9,188                | 9,548              | 9,958              | 10,500                            | 9,983                     |
| Goal 2: Align funding for apprenticeship traidemand   | ning investmer       | nts and service    | es to meet labo    | our market need                   | ls and jobs in            |
| Percentage of ITA Funded Foundation<br>Seats in Top 10 In-Demand Trades (3)                         | <b>72%</b> (2013/14) | 72%                | 72%                | 74%                               | 72%                       |
| Number of Credentials Issued  | 8,042                | 7,059              | 7,514              | 8,000                             | 623                       |
| Goal 3: Align policies and programs to supp including apprentice harmonization and mob              |                      |                    | ovincial and Pa    | n-Canadian init                   | tiatives,                 |
| Implementation of Harmonized Red Seal<br>Trades <sup>(4)</sup>                                      | n/a                  | n/a                | n/a                | 100%                              | Reported<br>March 2016    |
| Goal 4: Demonstrate improved outcomes incand under-represented groups.                              | cluding comple       | etion rates and    | transition to e    | mployment for                     | youth, adults             |
| Satisfaction with ITA Credentials (5)   |                      |                    |                    |                                   |                           |
| - Employers   | 78                   | 77                 | 79                 | 80                                | Reported<br>March 2016    |
| - Credential holders  | 86                   | 84                 | 85                 | 86                                | Reported<br>March 2016    |
| Continuation from Foundation to Apprenticeship <sup>(6)</sup>                                       | 51%                  | 54%                | 57%                | 53%                               | 57%                       |
| Miscellaneous Measures  |                      |                    |                    |                                   |                           |
| Total Registered Participants:<br>(Foundation 2015/16 YTD Results not<br>included until March 2016) | 38,633               | 41,283             | 43,370             | -                                 | 39,245                    |
| - Adult Participants  | 31,703               | 33,487             | 34,934             | -                                 | 34,762                    |
| - Youth Participants <sup>(7)</sup>   | 3,338                | 4,247              | 4,497              | -                                 | 4,483                     |
| - Foundation Participants   | 3,592                | 3,549              | 3,939              | -                                 | Reported<br>March 2016    |





| Measure   | 2012/13<br>Results | 2013/14<br>Results | 2014/15<br>Results | 2015/16<br>Service<br>Plan Target | 2015/16<br>YTD<br>Results |
|---|--------------------|--------------------|--------------------|-----------------------------------|---------------------------|
| Capacity Utilization (8)                            | 89.6%              | 90.5%              | 90.2%              | -                                 | Reported<br>March 2016    |
| Apprenticeship Completion Rate (Cohort 2009/10) (9) | 33%                | 33%                | 33%                | -                                 | Reported<br>June 2015     |
| Apprenticeship training spaces purchased (10)       | 19,186             | 19,895             | 20,137             | -                                 | 20,353                    |

### Notes:

- (1) An indication of the value attached to apprenticeship and sponsorship outcomes by sponsors of apprentices. Survey based measurement on a 100-point index.
- (2) The number of employers or organizations acting in the role of apprentice-sponsor.
- (3) Top 10 Trades in Demand (with Foundation programs) are: Carpenters; Heavy Equipment Operators (except cranes); Electricians (except industrial and power system); Welders and related machine operators; Steamfitters-Pipefitters; Sprinkler System Installers; Construction Millwrights and Industrial Mechanics; Heavy-Duty Equipment Mechanics; Plumbers; and Bakers.
- (4) Data Source: Canadian Council of Directors of Apprenticeship (CCDA), New West Partnership, Pan-Canadian Apprenticeship Mobility Protocol.
- (5) Is an indication of the value attached to the primary system outcome by its two customer groups. Survey based measurement on a 100-point index.
- (6) This measures the percentage of individuals who successfully complete a Foundation program and become an apprentice registered with the ITA 12 months from their Foundation credential achievement date.
- (7) Secondary School Apprenticeship program registration rule was changed in January 2014 to comply with the province's definition: students are considered to be youth up to the end of the current school year in which they turn 19 years old. Prior year results have not been restated.
- (8) A weighted average of both apprenticeship and foundation program post-secondary seat utilization, reflecting percent of ITA-funded seats filled by registered participants.
- (9) Completion rate is a measure of the number of apprentices who have completed their program and obtained their Certificate of Qualification within 6 years of registration. The completion rate is calculated quarterly and then reported on a cumulative basis throughout the year.
- (10) As a result of the new Welder Foundation program, training spaces provided through the former Welder C program are now counted in the Foundation spaces rather than counted in the Apprenticeship training spaces. Prior year results have been updated for consistency.



## New Apprentice Registrations

|                  | Month Total | Year to Date Total |
|------------------|-------------|--------------------|
| Fiscal 2012/13 * |             | 15,461             |
| Fiscal 2013/14 * |             | 15,482             |
| Fiscal 2014/15 * |             | 15,648             |
| April 2015       | 923         | 923                |

## Credentials Awarded

|                                       | Certificate of Qualification                 |             | Certificate of<br>Completion |        |
|---------------------------------------|--|-------------|------------------------------|--------|
| Year-to-Date                          | Completed<br>Industry<br>Training<br>Program | Challengers | Foundation <sup>(1)</sup>    | Total  |
| Fiscal * 2012/13 as of March 31, 2013 | 6,620  | 1,422       | 4,948                        | 12,990 |
| Fiscal * 2013/14 as of March 31, 2014 | 5,845  | 1,214       | 5,166                        | 12,225 |
| Fiscal * 2014/15 as of March 31, 2015 | 6,181  | 1,333       | 6,136                        | 13,650 |
| Fiscal * 2015/16 as of April 30, 2015 | 498  | 125         | 615                          | 1,238  |

<sup>\*</sup> APRIL 1 - MARCH 31

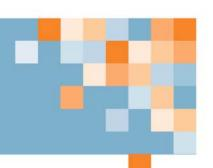
<sup>(1)</sup> Successful completers of Foundation Programs are issued a Certificate of Completion and receive credit towards an apprenticeship.



## Active Apprenticeships by Industry Training Program As of April 30, 2015

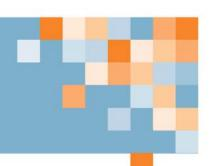
| Industry Training Program                              | Number of<br>Active<br>Apprenticeships | Number of<br>Active Youth<br>Apprenticeships <sup>1</sup> |
|--|--|---|
| Aircraft Maintenance Technician                        | 196                                    | 13  |
| Aircraft Structural Technician                         | 95                                     | -   |
| Appliance Service Technician                           | 77                                     | 1   |
| Arborist Technician                                    | 32                                     | -   |
| Architectural Sheet Metal Worker                       | 246                                    | 2   |
| Asphalt Paving/Laydown Technician                      | 38                                     | -   |
| Automotive Glass Technician                            | 92                                     | 5   |
| Automotive Painter (Automotive Refinishing Technician) | 43                                     | -   |
| Automotive Refinishing Prep Technician                 | 178                                    | 34  |
| Automotive Service Technician                          | 2,326                                  | 475   |
| Baker  | 184                                    | 39  |
| Boilermaker (Construction Boilermaker)                 | 137                                    | -   |
| Boom Truck Operator - Stiff Boom unlimited tonnage     | 10                                     | -   |
| Bricklayer (Mason)                                     | 179                                    | 23  |
| Cabinetmaker (Joiner)                                  | 324                                    | 43  |
| Carpenter  | 4,594                                  | 659   |
| Climbing Arborist                                      | 8                                      | -   |
| Community Antenna TV Technician                        | 1                                      | -   |
| Concrete Finisher (Cement Mason)                       | 151                                    | 6   |
| Construction Craft Worker                              | 169                                    | 33  |
| Construction Electrician (Electrician)                 | 7,399                                  | 539   |
| Cook   | 10                                     | -   |
| Dairy Production Technician                            | 131                                    | 121   |
| Dairy Production Technician 2                          | 1                                      | -   |
| Diesel Engine Mechanic                                 | 100                                    | 22  |





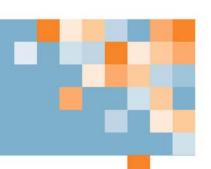
| Industry Training Program   | Number of<br>Active<br>Apprenticeships | Number of<br>Active Youth<br>Apprenticeships <sup>1</sup> |
|---|--|---|
| Domestic/Commercial Gasfitter (Class B)                                 | 244                                    | 4   |
| Drywall Finisher  | 49                                     | 10  |
| Electric Motor System Technician (Winder Electrician)                   | 31                                     | -   |
| Embalmer  | 3                                      | -   |
| Embalmer and Funeral Director   | 33                                     | -   |
| Floor Covering Installer  | 51                                     | 4   |
| Funeral Director  | 8                                      | -   |
| Gasfitter (Class A)   | 33                                     | -   |
| Glazier   | 298                                    | 10  |
| Hairstylist (Cosmetologist)   | 1,192                                  | 384   |
| Heating Technician  | 25                                     | 2   |
| Heavy Duty Equipment Technician   | 1,575                                  | 201   |
| Heavy Equipment Operator  | 485                                    | 27  |
| Inboard/Outboard Mechanic   | 41                                     | 7   |
| Industrial Electrician  | 194                                    | -   |
| Industrial Mechanic (Millwright)  | 1,389                                  | 88  |
| Instrumentation and Control Technician (Industrial Instrument Mechanic) | 382                                    | 11  |
| Insulator (Heat and Frost) (Heat & Frost Insulator)                     | 182                                    | -   |
| Ironworker (Generalist)   | 232                                    | 4   |
| Ironworker (Reinforcing)  | 71                                     | -   |
| Landscape Horticulturist  | 282                                    | 23  |
| Lather (Interior Systems Mechanic) (Wall & Ceiling Installer)           | 208                                    | 4   |
| Locksmith   | 27                                     | 1   |
| Log Builder   | 1                                      | 1   |
| Machinist   | 358                                    | 24  |
| Marine Fitter   | 14                                     | -   |
| Marine Mechanical Technician  | 18                                     | -   |
| Marine Service Technician   | 66                                     | 5   |





| Industry Training Program  | Number of<br>Active<br>Apprenticeships | Number of<br>Active Youth<br>Apprenticeships <sup>1</sup> |
|--|--|---|
| Meatcutter   | 107                                    | 25  |
| Metal Fabricator (Fitter)  | 561                                    | 81  |
| Mobile Crane Operator - Hydraulic 80 tonnes and under                                | 45                                     | •   |
| Mobile Crane Operator - Hydraulic unlimited tonnage                                  | 18                                     | ı   |
| Mobile Crane Operator - Lattice Boom Friction Crane                                  | 108                                    | -   |
| Mobile Crane Operator - Lattice Boom Hydraulic Crane                                 | 10                                     | -   |
| Motor Vehicle Body Repairer (Metal & Paint) - Automotive Collision Repair Technician | 325                                    | 44  |
| Motorcycle Mechanic  | 86                                     | 14  |
| Oil Heat System Technician   | 1                                      | -   |
| Painter And Decorator  | 355                                    | 19  |
| Parts and Warehousing Person 1   | 94                                     | 12  |
| Partsperson  | 79                                     | -   |
| Petroleum Equipment Installer  | 6                                      | -   |
| Petroleum Equipment Service Technician   | 16                                     | -   |
| Piledriver And Bridgeworker  | 102                                    | 1   |
| Planermill Maintenance Technician 2  | 1                                      | -   |
| Plumber  | 2,981                                  | 283   |
| Power Line Technician  | 287                                    | -   |
| Production Horticulturist  | 99                                     | 82  |
| Professional Cook  | 2,996                                  | 557   |
| Railway Car Technician   | 80                                     | -   |
| Recreation Vehicle Service Technician  | 60                                     | 3   |
| Refrigeration and Air Conditioning Mechanic (Refrigeration Mechanic)                 | 857                                    | 28  |
| Residential Building Maintenance Worker  | 15                                     | 4   |
| Residential Framing Technician   | 4                                      | 2   |
| Residential Steep Roofer   | 59                                     | -   |
| Rig Technician   | 510                                    | -   |
| Roofer (Roofer, Damp and Waterproofer)   | 473                                    | 17  |





| Industry Training Program    | Number of<br>Active<br>Apprenticeships | Number of Active Youth Apprenticeships <sup>1</sup> |
|------------------------------|--|---|
| Saw Filer                    | 101                                    | 1   |
| Security Systems Technician  | 70                                     | 1   |
| Sheet Metal Worker           | 627                                    | 20  |
| Sprinkler System Installer   | 316                                    | 9   |
| Steamfitter-Pipefitter       | 805                                    | 19  |
| Tilesetter                   | 21                                     | 3   |
| Tool and Die Maker           | 3                                      | -   |
| Tower Crane Operator         | 25                                     | -   |
| Transport Trailer Technician | 32                                     | 1   |
| Truck and Transport Mechanic | 753                                    | 50  |
| Utility Arborist             | 145                                    | 11  |
| Water Well Driller           | 4                                      | 1   |
| Welder                       | 1,795                                  | 370   |
| Grand Total                  | 39,245                                 | 4,483   |

## Note:

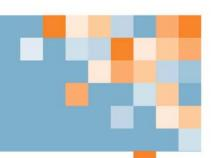
1. The number of active youth apprenticeships measures the number of youth apprenticeships participating in the ACE IT and SSA programs in the reporting period. Total number of active youth apprenticeships (4,483) = youth apprenticeships in ACE IT (2,728) plus youth apprenticeships in SSA (1,977) less youth registered in both ACE IT and SSA programs (222).



# New Apprenticeship Registrations by Industry Training Program Fiscal\* 2015/16 – Registered April, 2015

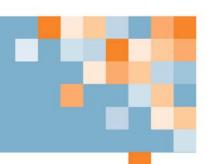
| Industry Training Program                              | Number of<br>New<br>Apprenticeships |
|--|-------------------------------------|
| Aircraft Maintenance Technician                        | 3                                   |
| Architectural Sheet Metal Worker                       | 6                                   |
| Asphalt Paving/Laydown Technician                      | 10                                  |
| Automotive Glass Technician                            | 1                                   |
| Automotive Painter (Automotive Refinishing Technician) | 1                                   |
| Automotive Refinishing Prep Technician                 | 2                                   |
| Automotive Service Technician                          | 41                                  |
| Baker  | 5                                   |
| Boilermaker (Construction Boilermaker)                 | 14                                  |
| Boom Truck Operator - Stiff Boom unlimited tonnage     | 1                                   |
| Bricklayer (Mason)                                     | 3                                   |
| Cabinetmaker (Joiner)                                  | 8                                   |
| Carpenter  | 85                                  |
| Climbing Arborist                                      | 2                                   |
| Concrete Finisher (Cement Mason)                       | 1                                   |
| Construction Craft Worker                              | 10                                  |
| Construction Electrician (Electrician)                 | 146                                 |
| Dairy Production Technician                            | 2                                   |
| Domestic/Commercial Gasfitter (Class B)                | 4                                   |
| Embalmer and Funeral Director                          | 1                                   |
| Gasfitter (Class A)                                    | 2                                   |
| Glazier  | 5                                   |
| Hairstylist (Cosmetologist)                            | 22                                  |
| Heavy Duty Equipment Technician                        | 23                                  |





| Industry Training Program  | Number of<br>New<br>Apprenticeships |
|--|-------------------------------------|
| Heavy Equipment Operator   | 37                                  |
| Industrial Electrician   | 4                                   |
| Industrial Mechanic (Millwright)   | 35                                  |
| Instrumentation and Control Technician (Industrial Instrument Mechanic)              | 7                                   |
| Insulator (Heat and Frost) (Heat & Frost Insulator)                                  | 3                                   |
| Ironworker (Generalist)  | 4                                   |
| Ironworker (Reinforcing)   | 1                                   |
| Landscape Horticulturist   | 2                                   |
| Lather (Interior Systems Mechanic) (Wall & Ceiling Installer)                        | 12                                  |
| Locksmith  | 3                                   |
| Machinist  | 7                                   |
| Meatcutter   | 1                                   |
| Metal Fabricator (Fitter)  | 9                                   |
| Mobile Crane Operator - Hydraulic 80 tonnes and under                                | 5                                   |
| Mobile Crane Operator - Lattice Boom Friction Crane                                  | 5                                   |
| Motor Vehicle Body Repairer (Metal & Paint) - Automotive Collision Repair Technician | 3                                   |
| Motorcycle Mechanic  | 2                                   |
| Painter And Decorator  | 8                                   |
| Parts and Warehousing Person 1   | 3                                   |
| Partsperson  | 8                                   |
| Petroleum Equipment Service Technician   | 2                                   |
| Plumber  | 57                                  |
| Power Line Technician  | 13                                  |
| Production Horticulturist  | 2                                   |
| Professional Cook  | 98                                  |
| Recreation Vehicle Service Technician  | 2                                   |
| Refrigeration and Air Conditioning Mechanic (Refrigeration Mechanic)                 | 8                                   |
| Rig Technician   | 3                                   |





| Industry Training Program              | Number of<br>New<br>Apprenticeships |
|--|-------------------------------------|
| Roofer (Roofer, Damp and Waterproofer) | 9                                   |
| Saw Filer                              | 3                                   |
| Security Systems Technician            | 1                                   |
| Sheet Metal Worker                     | 13                                  |
| Sprinkler System Installer             | 6                                   |
| Steamfitter-Pipefitter                 | 23                                  |
| Tower Crane Operator                   | 1                                   |
| Truck and Transport Mechanic           | 19                                  |
| Utility Arborist                       | 3                                   |
| Welder                                 | 103                                 |
| Grand Total                            | 923                                 |

<sup>\*</sup> April 1 - March 31